

# Full wwPDB X-ray Structure Validation Report (i)

#### Jun 22, 2024 – 01:48 PM EDT

PDB ID : 6EHU

Title: The crystal structure of CK2alpha in complex with compound 32

Authors: Brear, P.; De Fusco, C.; Iegre, J.; Yoshida, M.; Mitchell, S.; Rossmann, M.;

Carro, L.; Sore, H.; Hyvonen, M.; Spring, D.

Deposited on : 2017-09-15

Resolution : 1.95 Å(reported)

This is a Full wwPDB X-ray Structure Validation Report for a publicly released PDB entry.

We welcome your comments at *validation@mail.wwpdb.org*A user guide is available at

https://www.wwpdb.org/validation/2017/XrayValidationReportHelp with specific help available everywhere you see the (i) symbol.

The types of validation reports are described at http://www.wwpdb.org/validation/2017/FAQs#types.

The following versions of software and data (see references (1)) were used in the production of this report:

MolProbity: 4.02b-467

Mogul : 2022.3.0, CSD as543be (2022)

Xtriage (Phenix) : 1.20.1

EDS : 2.37.1

buster-report : 1.1.7 (2018)

Percentile statistics : 20191225.v01 (using entries in the PDB archive December 25th 2019)

Refmac : 5.8.0158

CCP4 : 7.0.044 (Gargrove)

Ideal geometry (proteins) : Engh & Huber (2001) Ideal geometry (DNA, RNA) : Parkinson et al. (1996)

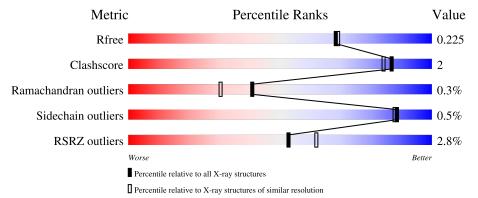
Validation Pipeline (wwPDB-VP) : 2.37.1

# 1 Overall quality at a glance (i)

The following experimental techniques were used to determine the structure: X- $RAY\ DIFFRACTION$ 

The reported resolution of this entry is 1.95 Å.

Percentile scores (ranging between 0-100) for global validation metrics of the entry are shown in the following graphic. The table shows the number of entries on which the scores are based.



Metric	Whole archive $(\# \mathrm{Entries})$	$\begin{array}{c} {\rm Similar\ resolution} \\ (\#{\rm Entries},{\rm resolution\ range}(\mathring{\rm A})) \end{array}$
$R_{free}$	130704	2580 (1.96-1.96)
Clashscore	141614	2705 (1.96-1.96)
Ramachandran outliers	138981	2678 (1.96-1.96)
Sidechain outliers	138945	2678 (1.96-1.96)
RSRZ outliers	127900	2539 (1.96-1.96)

The table below summarises the geometric issues observed across the polymeric chains and their fit to the electron density. The red, orange, yellow and green segments of the lower bar indicate the fraction of residues that contain outliers for >=3, 2, 1 and 0 types of geometric quality criteria respectively. A grey segment represents the fraction of residues that are not modelled. The numeric value for each fraction is indicated below the corresponding segment, with a dot representing fractions <=5% The upper red bar (where present) indicates the fraction of residues that have poor fit to the electron density. The numeric value is given above the bar.

Mol	Chain	Length	Quality of chain	
1	A	342	93%	
1	В	342	91%	5% •



# 2 Entry composition (i)

There are 4 unique types of molecules in this entry. The entry contains 6048 atoms, of which 0 are hydrogens and 0 are deuteriums.

In the tables below, the ZeroOcc column contains the number of atoms modelled with zero occupancy, the AltConf column contains the number of residues with at least one atom in alternate conformation and the Trace column contains the number of residues modelled with at most 2 atoms.

• Molecule 1 is a protein called Casein kinase II subunit alpha.

$\mathbf{Mol}$	Chain	Residues	${f Atoms}$			ZeroOcc	AltConf	Trace		
1	A	327	Total 2806	C 1794	N 489	O 510	S 13	0	8	0
1	В	327	Total 2798	C 1789	N 488	O 509	S 12	0	7	0

There are 36 discrepancies between the modelled and reference sequences:

A         74         ALA         LYS         engineered mutation         UNP P684           A         75         ALA         LYS         engineered mutation         UNP P684           A         76         ALA         LYS         engineered mutation         UNP P684           A         330         ARG         -         expression tag         UNP P684           A         331         GLU         -         expression tag         UNP P684           A         332         ALA         -         expression tag         UNP P684           A         333         MET         -         expression tag         UNP P684           A         334         GLU         -         expression tag         UNP P684           A         336         PRO         -         expression tag         UNP P684           A         337         TYR         -         expression tag         UNP P684           A         338         PHE         -         expression tag         UNP P684           A         340         THR         -         expression tag         UNP P684           A         341         VAL         -         expression tag         UNP P684<	Chain	Residue	Modelled	Actual	Comment	Reference
A         75         ALA         LYS         engineered mutation         UNP P684           A         76         ALA         LYS         engineered mutation         UNP P684           A         330         ARG         -         expression tag         UNP P684           A         331         GLU         -         expression tag         UNP P684           A         332         ALA         -         expression tag         UNP P684           A         333         MET         -         expression tag         UNP P684           A         334         GLU         -         expression tag         UNP P684           A         335         HIS         -         expression tag         UNP P684           A         336         PRO         -         expression tag         UNP P684           A         337         TYR         -         expression tag         UNP P684           A         338         PHE         -         expression tag         UNP P684           A         340         THR         -         expression tag         UNP P684           A         341         VAL         -         expression tag         UNP P684	A	21	SER	ARG	engineered mutation	UNP P68400
A         76         ALA         LYS         engineered mutation         UNP P684           A         330         ARG         -         expression tag         UNP P684           A         331         GLU         -         expression tag         UNP P684           A         332         ALA         -         expression tag         UNP P684           A         333         MET         -         expression tag         UNP P684           A         334         GLU         -         expression tag         UNP P684           A         335         HIS         -         expression tag         UNP P684           A         336         PRO         -         expression tag         UNP P684           A         337         TYR         -         expression tag         UNP P684           A         338         PHE         -         expression tag         UNP P684           A         340         THR         -         expression tag         UNP P684           A         341         VAL         -         expression tag         UNP P684           A         342         VAL         -         expression tag         UNP P684 <td>A</td> <td>74</td> <td>ALA</td> <td>LYS</td> <td>engineered mutation</td> <td>UNP P68400</td>	A	74	ALA	LYS	engineered mutation	UNP P68400
A         330         ARG         -         expression tag         UNP P684           A         331         GLU         -         expression tag         UNP P684           A         332         ALA         -         expression tag         UNP P684           A         333         MET         -         expression tag         UNP P684           A         334         GLU         -         expression tag         UNP P684           A         335         HIS         -         expression tag         UNP P684           A         336         PRO         -         expression tag         UNP P684           A         337         TYR         -         expression tag         UNP P684           A         338         PHE         -         expression tag         UNP P684           A         339         TYR         -         expression tag         UNP P684           A         340         THR         -         expression tag         UNP P684           A         341         VAL         -         expression tag         UNP P684           A         342         VAL         -         expression tag         UNP P684	A	75	ALA	LYS	engineered mutation	UNP P68400
A         331         GLU         -         expression tag         UNP P684           A         332         ALA         -         expression tag         UNP P684           A         333         MET         -         expression tag         UNP P684           A         334         GLU         -         expression tag         UNP P684           A         335         HIS         -         expression tag         UNP P684           A         336         PRO         -         expression tag         UNP P684           A         337         TYR         -         expression tag         UNP P684           A         338         PHE         -         expression tag         UNP P684           A         339         TYR         -         expression tag         UNP P684           A         340         THR         -         expression tag         UNP P684           A         341         VAL         -         expression tag         UNP P684           A         342         VAL         -         expression tag         UNP P684           A         343         LYS         -         expression tag         UNP P684	A	76	ALA	LYS	engineered mutation	UNP P68400
A         332         ALA         -         expression tag         UNP P684           A         333         MET         -         expression tag         UNP P684           A         334         GLU         -         expression tag         UNP P684           A         335         HIS         -         expression tag         UNP P684           A         336         PRO         -         expression tag         UNP P684           A         337         TYR         -         expression tag         UNP P684           A         338         PHE         -         expression tag         UNP P684           A         339         TYR         -         expression tag         UNP P684           A         340         THR         -         expression tag         UNP P684           A         341         VAL         -         expression tag         UNP P684           A         342         VAL         -         expression tag         UNP P684           A         343         LYS         -         expression tag         UNP P684           B         21         SER         ARG         engineered mutation         UNP P684 <td>A</td> <td>330</td> <td>ARG</td> <td>-</td> <td>expression tag</td> <td>UNP P68400</td>	A	330	ARG	-	expression tag	UNP P68400
A         333         MET         -         expression tag         UNP P684           A         334         GLU         -         expression tag         UNP P684           A         335         HIS         -         expression tag         UNP P684           A         336         PRO         -         expression tag         UNP P684           A         337         TYR         -         expression tag         UNP P684           A         338         PHE         -         expression tag         UNP P684           A         339         TYR         -         expression tag         UNP P684           A         340         THR         -         expression tag         UNP P684           A         341         VAL         -         expression tag         UNP P684           A         342         VAL         -         expression tag         UNP P684           A         343         LYS         -         expression tag         UNP P684           B         21         SER         ARG         engineered mutation         UNP P684           B         74         ALA         LYS         engineered mutation         UNP P684	A	331	GLU	-	expression tag	UNP P68400
A         334         GLU         -         expression tag         UNP P684           A         335         HIS         -         expression tag         UNP P684           A         336         PRO         -         expression tag         UNP P684           A         337         TYR         -         expression tag         UNP P684           A         338         PHE         -         expression tag         UNP P684           A         339         TYR         -         expression tag         UNP P684           A         340         THR         -         expression tag         UNP P684           A         341         VAL         -         expression tag         UNP P684           A         342         VAL         -         expression tag         UNP P684           A         343         LYS         -         expression tag         UNP P684           B         21         SER         ARG         engineered mutation         UNP P684           B         74         ALA         LYS         engineered mutation         UNP P684           B         75         ALA         LYS         engineered mutation         UNP P684<	A	332	ALA	-	expression tag	UNP P68400
A         335         HIS         -         expression tag         UNP P684           A         336         PRO         -         expression tag         UNP P684           A         337         TYR         -         expression tag         UNP P684           A         338         PHE         -         expression tag         UNP P684           A         339         TYR         -         expression tag         UNP P684           A         340         THR         -         expression tag         UNP P684           A         341         VAL         -         expression tag         UNP P684           A         342         VAL         -         expression tag         UNP P684           A         343         LYS         -         expression tag         UNP P684           B         21         SER         ARG         engineered mutation         UNP P684           B         74         ALA         LYS         engineered mutation         UNP P684           B         75         ALA         LYS         engineered mutation         UNP P684	A	333	MET	-	expression tag	UNP P68400
A         336         PRO         -         expression tag         UNP P684           A         337         TYR         -         expression tag         UNP P684           A         338         PHE         -         expression tag         UNP P684           A         339         TYR         -         expression tag         UNP P684           A         340         THR         -         expression tag         UNP P684           A         341         VAL         -         expression tag         UNP P684           A         342         VAL         -         expression tag         UNP P684           A         343         LYS         -         expression tag         UNP P684           B         21         SER         ARG         engineered mutation         UNP P684           B         74         ALA         LYS         engineered mutation         UNP P684           B         75         ALA         LYS         engineered mutation         UNP P684	A	334	GLU	-	expression tag	UNP P68400
A         337         TYR         -         expression tag         UNP P684           A         338         PHE         -         expression tag         UNP P684           A         339         TYR         -         expression tag         UNP P684           A         340         THR         -         expression tag         UNP P684           A         341         VAL         -         expression tag         UNP P684           A         342         VAL         -         expression tag         UNP P684           A         343         LYS         -         expression tag         UNP P684           B         21         SER         ARG         engineered mutation         UNP P684           B         74         ALA         LYS         engineered mutation         UNP P684           B         75         ALA         LYS         engineered mutation         UNP P684	A	335	HIS	-	expression tag	UNP P68400
A         338         PHE         -         expression tag         UNP P684           A         339         TYR         -         expression tag         UNP P684           A         340         THR         -         expression tag         UNP P684           A         341         VAL         -         expression tag         UNP P684           A         342         VAL         -         expression tag         UNP P684           A         343         LYS         -         expression tag         UNP P684           B         21         SER         ARG         engineered mutation         UNP P684           B         74         ALA         LYS         engineered mutation         UNP P684           B         75         ALA         LYS         engineered mutation         UNP P684	A	336	PRO	-	expression tag	UNP P68400
A         339         TYR         -         expression tag         UNP P684           A         340         THR         -         expression tag         UNP P684           A         341         VAL         -         expression tag         UNP P684           A         342         VAL         -         expression tag         UNP P684           A         343         LYS         -         expression tag         UNP P684           B         21         SER         ARG         engineered mutation         UNP P684           B         74         ALA         LYS         engineered mutation         UNP P684           B         75         ALA         LYS         engineered mutation         UNP P684	A	337	TYR	-	expression tag	UNP P68400
A         340         THR         -         expression tag         UNP P684           A         341         VAL         -         expression tag         UNP P684           A         342         VAL         -         expression tag         UNP P684           A         343         LYS         -         expression tag         UNP P684           B         21         SER         ARG         engineered mutation         UNP P684           B         74         ALA         LYS         engineered mutation         UNP P684           B         75         ALA         LYS         engineered mutation         UNP P684	A	338	PHE	-	expression tag	UNP P68400
A         341         VAL         -         expression tag         UNP P684           A         342         VAL         -         expression tag         UNP P684           A         343         LYS         -         expression tag         UNP P684           B         21         SER         ARG         engineered mutation         UNP P684           B         74         ALA         LYS         engineered mutation         UNP P684           B         75         ALA         LYS         engineered mutation         UNP P684	A	339	TYR	-	expression tag	UNP P68400
A 342 VAL - expression tag UNP P684 A 343 LYS - expression tag UNP P684 B 21 SER ARG engineered mutation UNP P684 B 74 ALA LYS engineered mutation UNP P684 B 75 ALA LYS engineered mutation UNP P684	A	340	THR	-	expression tag	UNP P68400
A 343 LYS - expression tag UNP P684 B 21 SER ARG engineered mutation UNP P684 B 74 ALA LYS engineered mutation UNP P684 B 75 ALA LYS engineered mutation UNP P684	A	341	VAL	-	expression tag	UNP P68400
B 21 SER ARG engineered mutation UNP P684 B 74 ALA LYS engineered mutation UNP P684 B 75 ALA LYS engineered mutation UNP P684	A	342	VAL	-	expression tag	UNP P68400
B 74 ALA LYS engineered mutation UNP P684 B 75 ALA LYS engineered mutation UNP P684	A	343	LYS	-	expression tag	UNP P68400
B 75 ALA LYS engineered mutation UNP P684	В	21	SER	ARG	engineered mutation	UNP P68400
9	В	74	ALA	LYS	engineered mutation	UNP P68400
B 76 ALA LYS engineered mutation UNP P684	В	75	ALA	LYS	engineered mutation	UNP P68400
	В	76	ALA	LYS	engineered mutation	UNP P68400
B 330 ARG - expression tag UNP P684	В	330	ARG	-	expression tag	UNP P68400
	В	331		-	expression tag	UNP P68400
B 332 ALA - expression tag UNP P684	В	332	ALA	-	expression tag	UNP P68400

Continued on next page...



Continued from previous page...

Chain	Residue	Modelled	Actual	Comment	Reference
В	333	MET	-	expression tag	UNP P68400
В	334	GLU	-	expression tag	UNP P68400
В	335	HIS	-	expression tag	UNP P68400
В	336	PRO	-	expression tag	UNP P68400
В	337	TYR	-	expression tag	UNP P68400
В	338	PHE	-	expression tag	UNP P68400
В	339	TYR	-	expression tag	UNP P68400
В	340	THR	-	expression tag	UNP P68400
В	341	VAL	-	expression tag	UNP P68400
В	342	VAL	-	expression tag	UNP P68400
В	343	LYS	-	expression tag	UNP P68400

• Molecule 2 is 2-(1 {H}-benzimidazol-2-yl)- {N}-[[4-(2-ethylphenyl)-3-(trifluoromethyl)phen yl]methyl]ethanamine (three-letter code: B5E) (formula:  $C_{25}H_{24}F_3N_3$ ) (labeled as "Ligand of Interest" by depositor).

Mol	Chain	Residues	Atoms	ZeroOcc	AltConf
2	A	1	Total C F N 31 25 3 3	0	0
2	A	1	Total C F N 31 25 3 3	0	0
2	A	1	Total C F N 31 25 3 3	0	0
2	В	1	Total C F 19 16 3	0	0
2	В	1	Total C F N 31 25 3 3	0	0

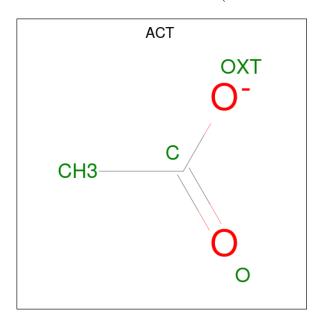
Continued on next page...



 $Continued\ from\ previous\ page...$ 

Mol	Chain	Residues	A	ton	ıs	ZeroOcc	AltConf
2	В	1	Total 31	C 25		0	0

• Molecule 3 is ACETATE ION (three-letter code: ACT) (formula:  $C_2H_3O_2$ ).



$\mathbf{Mol}$	Chain	Residues	Atoms	ZeroOcc	AltConf
3	A	1	Total C O 4 2 2	0	0
3	В	1	Total C O 4 2 2	0	0

• Molecule 4 is water.

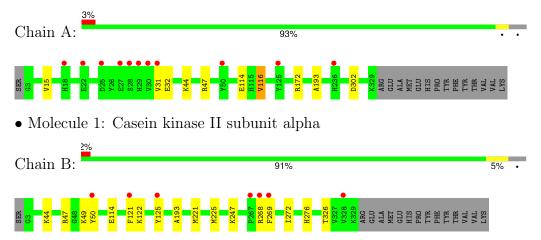
$\mathbf{Mol}$	Chain	Residues	Atoms	ZeroOcc	AltConf
4	A	132	Total O 132 132	0	0
4	В	130	Total O 130 130	0	0



# 3 Residue-property plots (i)

These plots are drawn for all protein, RNA, DNA and oligosaccharide chains in the entry. The first graphic for a chain summarises the proportions of the various outlier classes displayed in the second graphic. The second graphic shows the sequence view annotated by issues in geometry and electron density. Residues are color-coded according to the number of geometric quality criteria for which they contain at least one outlier: green = 0, yellow = 1, orange = 2 and red = 3 or more. A red dot above a residue indicates a poor fit to the electron density (RSRZ > 2). Stretches of 2 or more consecutive residues without any outlier are shown as a green connector. Residues present in the sample, but not in the model, are shown in grey.

• Molecule 1: Casein kinase II subunit alpha





# 4 Data and refinement statistics (i)

Property	Value	Source
Space group	P 1 21 1	Depositor
Cell constants	71.81Å 46.48Å 101.35Å	Donositor
a, b, c, $\alpha$ , $\beta$ , $\gamma$	$90.00^{\circ}$ $94.47^{\circ}$ $90.00^{\circ}$	Depositor
Resolution (Å)	56.38 - 1.95	Depositor
Resolution (A)	56.38 - 1.95	EDS
% Data completeness	99.1 (56.38-1.95)	Depositor
(in resolution range)	99.1 (56.38-1.95)	EDS
$R_{merge}$	0.07	Depositor
$R_{sym}$	(Not available)	Depositor
$< I/\sigma(I) > 1$	1.84 (at 1.95Å)	Xtriage
Refinement program	BUSTER 2.10.3	Depositor
D D.	0.189 , 0.218	Depositor
$R, R_{free}$	0.195 , $0.225$	DCC
$R_{free}$ test set	2465 reflections (5.06%)	wwPDB-VP
Wilson B-factor (Å <sup>2</sup> )	33.1	Xtriage
Anisotropy	0.226	Xtriage
Bulk solvent $k_{sol}(e/Å^3)$ , $B_{sol}(Å^2)$	0.32 , 49.4	EDS
L-test for twinning <sup>2</sup>	$ < L >=0.48, < L^2>=0.32$	Xtriage
Estimated twinning fraction	No twinning to report.	Xtriage
$F_o, F_c$ correlation	0.96	EDS
Total number of atoms	6048	wwPDB-VP
Average B, all atoms (Å <sup>2</sup> )	40.0	wwPDB-VP

Xtriage's analysis on translational NCS is as follows: The analyses of the Patterson function reveals a significant off-origin peak that is 56.27 % of the origin peak, indicating pseudo-translational symmetry. The chance of finding a peak of this or larger height randomly in a structure without pseudo-translational symmetry is equal to 2.8059e-05. The detected translational NCS is most likely also responsible for the elevated intensity ratio.

<sup>&</sup>lt;sup>2</sup>Theoretical values of <|L|>,  $<L^2>$  for acentric reflections are 0.5, 0.333 respectively for untwinned datasets, and 0.375, 0.2 for perfectly twinned datasets.



<sup>&</sup>lt;sup>1</sup>Intensities estimated from amplitudes.

# 5 Model quality (i)

## 5.1 Standard geometry (i)

Bond lengths and bond angles in the following residue types are not validated in this section: B5E, ACT

The Z score for a bond length (or angle) is the number of standard deviations the observed value is removed from the expected value. A bond length (or angle) with |Z| > 5 is considered an outlier worth inspection. RMSZ is the root-mean-square of all Z scores of the bond lengths (or angles).

Mol	Chain	Bond	lengths	Bond angles		
IVIOI	Chain	RMSZ	# Z  > 5	RMSZ	# Z  > 5	
1	A	0.54	0/2881	0.66	0/3900	
1	В	0.52	0/2873	0.64	0/3890	
All	All	0.53	0/5754	0.65	0/7790	

There are no bond length outliers.

There are no bond angle outliers.

There are no chirality outliers.

There are no planarity outliers.

## 5.2 Too-close contacts (i)

In the following table, the Non-H and H(model) columns list the number of non-hydrogen atoms and hydrogen atoms in the chain respectively. The H(added) column lists the number of hydrogen atoms added and optimized by MolProbity. The Clashes column lists the number of clashes within the asymmetric unit, whereas Symm-Clashes lists symmetry-related clashes.

Mol	Chain	Non-H	H(model)	H(added)	Clashes	Symm-Clashes
1	A	2806	0	2726	5	0
1	В	2798	0	2717	19	0
2	A	93	0	0	0	0
2	В	81	0	0	3	0
3	A	4	0	3	0	0
3	В	4	0	3	0	0
4	A	132	0	0	0	0
4	В	130	0	0	1	0
All	All	6048	0	5449	24	0

The all-atom clashscore is defined as the number of clashes found per 1000 atoms (including hydrogen atoms). The all-atom clashscore for this structure is 2.



All (24) close contacts within the same asymmetric unit are listed below, sorted by their clash magnitude.

Atom-1	Atom-2	Interatomic	Clash
Atom-1	Atom-2	${ m distance}({ m \AA})$	overlap(Å)
1:B:225:MET:HG2	2:B:402:B5E:C3	2.11	0.79
1:B:221:MET:HB3	1:B:225:MET:HE3	1.68	0.76
1:B:121:PHE:CZ	1:B:122:LYS:HE3	2.26	0.69
1:B:221:MET:HB3	1:B:225:MET:CE	2.24	0.67
1:B:121:PHE:CE2	1:B:122:LYS:HG3	2.31	0.66
1:B:121:PHE:HZ	1:B:122:LYS:HE3	1.67	0.59
1:B:247:LYS:HG2	1:B:276:HIS:CE1	2.44	0.53
1:B:125:TYR:HD1	2:B:402:B5E:C3	2.22	0.52
1:A:114:GLU:O	1:A:114:GLU:HG3	2.13	0.48
1:B:121:PHE:CZ	1:B:122:LYS:HG3	2.49	0.48
1:B:125:TYR:CD1	2:B:402:B5E:C3	2.97	0.48
1:A:116:VAL:HG21	1:A:172:ARG:HG3	1.96	0.46
1:B:49:LYS:HE2	1:B:50:TYR:OH	2.15	0.45
1:B:221:MET:O	1:B:225:MET:HG3	2.16	0.45
1:B:49:LYS:HE2	1:B:50:TYR:CZ	2.52	0.44
1:B:269:PHE:HA	1:B:272:ILE:HG12	2.00	0.44
1:B:114:GLU:O	1:B:114:GLU:HG3	2.18	0.43
1:A:31:VAL:HG23	1:A:32:GLU:N	2.34	0.43
1:B:326[B]:THR:HG23	4:B:535:HOH:O	2.19	0.42
1:A:44:LYS:NZ	1:A:47:ARG:HE	2.18	0.41
1:B:44:LYS:NZ	1:B:47:ARG:HE	2.19	0.40
1:B:44:LYS:HZ1	1:B:47:ARG:HE	1.68	0.40
1:B:268:ARG:O	1:B:272:ILE:HG12	2.22	0.40
1:A:44:LYS:HZ1	1:A:47:ARG:HE	1.70	0.40

There are no symmetry-related clashes.

## 5.3 Torsion angles (i)

#### 5.3.1 Protein backbone (i)

In the following table, the Percentiles column shows the percent Ramachandran outliers of the chain as a percentile score with respect to all X-ray entries followed by that with respect to entries of similar resolution.

The Analysed column shows the number of residues for which the backbone conformation was analysed, and the total number of residues.



Mol	Chain	Analysed	Favoured	Allowed	Outliers	Percentile	s
1	A	333/342 (97%)	321 (96%)	11 (3%)	1 (0%)	41 30	
1	В	332/342 (97%)	323 (97%)	8 (2%)	1 (0%)	41 30	
All	All	665/684 (97%)	644 (97%)	19 (3%)	2 (0%)	41 30	

All (2) Ramachandran outliers are listed below:

Mol	Chain	Res	Type
1	A	193	ALA
1	В	193	ALA

#### 5.3.2 Protein sidechains (i)

In the following table, the Percentiles column shows the percent sidechain outliers of the chain as a percentile score with respect to all X-ray entries followed by that with respect to entries of similar resolution.

The Analysed column shows the number of residues for which the sidechain conformation was analysed, and the total number of residues.

Mol	Chain	Analysed	Rotameric	Outliers	Percentiles
1	A	$306/312 \ (98\%)$	303 (99%)	3 (1%)	76 74
1	В	$305/312 \ (98\%)$	305 (100%)	0	100 100
All	All	611/624 (98%)	608 (100%)	3 (0%)	88 88

All (3) residues with a non-rotameric sidechain are listed below:

Mol	Chain	Res	Type
1	A	15	VAL
1	A	116	VAL
1	A	302	ASP

Sometimes sidechains can be flipped to improve hydrogen bonding and reduce clashes. All (5) such sidechains are listed below:

Mol	Chain	Res	Type
1	A	87	ASN
1	A	183	HIS
1	A	186	GLN
1	В	186	GLN
1	В	276	HIS



#### 5.3.3 RNA (i)

There are no RNA molecules in this entry.

## 5.4 Non-standard residues in protein, DNA, RNA chains (i)

There are no non-standard protein/DNA/RNA residues in this entry.

## 5.5 Carbohydrates (i)

There are no monosaccharides in this entry.

## 5.6 Ligand geometry (i)

8 ligands are modelled in this entry.

In the following table, the Counts columns list the number of bonds (or angles) for which Mogul statistics could be retrieved, the number of bonds (or angles) that are observed in the model and the number of bonds (or angles) that are defined in the Chemical Component Dictionary. The Link column lists molecule types, if any, to which the group is linked. The Z score for a bond length (or angle) is the number of standard deviations the observed value is removed from the expected value. A bond length (or angle) with |Z| > 2 is considered an outlier worth inspection. RMSZ is the root-mean-square of all Z scores of the bond lengths (or angles).

Mol	Type	Chain	in Res Link Bond lengths			Bond angles				
MIOI	Type	Chain	nes	Lilik	Counts	RMSZ	# Z  > 2	Counts	RMSZ	# Z  > 2
2	B5E	A	402	-	32,34,34	0.56	0	41,48,48	0.57	0
2	B5E	A	401	-	32,34,34	0.56	0	41,48,48	0.52	0
3	ACT	A	404	-	3,3,3	1.52	1 (33%)	3,3,3	0.94	0
3	ACT	В	404	-	3,3,3	1.46	0	3,3,3	0.96	0
2	B5E	В	401	-	20,20,34	0.26	0	29,29,48	0.39	0
2	B5E	В	403	-	32,34,34	0.58	0	41,48,48	0.50	0
2	B5E	В	402	-	32,34,34	0.57	0	41,48,48	0.62	1 (2%)
2	B5E	A	403	-	32,34,34	0.57	0	41,48,48	0.47	0

In the following table, the Chirals column lists the number of chiral outliers, the number of chiral centers analysed, the number of these observed in the model and the number defined in the Chemical Component Dictionary. Similar counts are reported in the Torsion and Rings columns. '-' means no outliers of that kind were identified.

Mol	Type	Chain	Res	Link	Chirals	Torsions	Rings
2	B5E	A	402	-	-	1/19/19/19	0/4/4/4
2	B5E	A	401	_	-	3/19/19/19	0/4/4/4

Continued on next page...



Continued from previous page...

Mol	Type	Chain	$\operatorname{Res}$	Link	Chirals	Torsions	Rings
2	B5E	В	401	-	-	0/12/12/19	0/2/2/4
2	B5E	В	403	-	-	0/19/19/19	0/4/4/4
2	B5E	В	402	-	-	1/19/19/19	0/4/4/4
2	B5E	A	403	-	-	1/19/19/19	0/4/4/4

#### All (1) bond length outliers are listed below:

Mol	Chain	Res	Type	Atoms	$\mathbf{Z}$	Observed(A)	$\operatorname{Ideal}( ext{\AA})$
3	A	404	ACT	СН3-С	2.04	1.57	1.49

#### All (1) bond angle outliers are listed below:

Mol	Chain	Res	Type	Atoms	Z	$Observed(^o)$	$\operatorname{Ideal}({}^{o})$
2	В	402	B5E	C1-C2-C7	-2.22	119.65	122.13

There are no chirality outliers.

All (6) torsion outliers are listed below:

Mol	Chain	Res	Type	Atoms
2	A	401	B5E	N-C13-C14-C15
2	A	401	B5E	C13-C14-C15-N2
2	В	402	B5E	C14-C13-N-C12
2	A	401	B5E	C14-C13-N-C12
2	A	402	B5E	C14-C13-N-C12
2	A	403	B5E	C13-C14-C15-N1

There are no ring outliers.

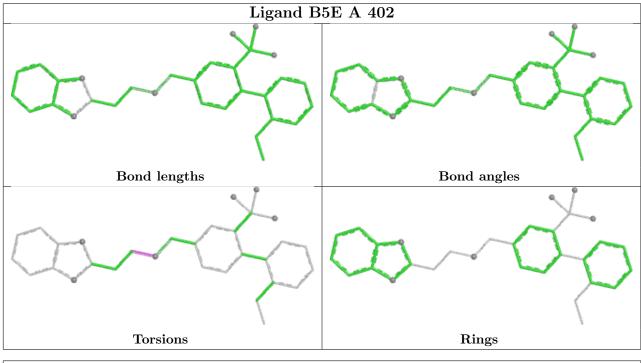
1 monomer is involved in 3 short contacts:

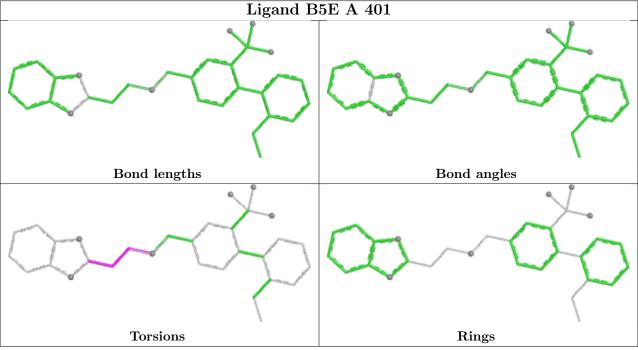
Mol	Chain	$\operatorname{Res}$	Type	Clashes	Symm-Clashes
2	В	402	B5E	3	0

The following is a two-dimensional graphical depiction of Mogul quality analysis of bond lengths, bond angles, torsion angles, and ring geometry for all instances of the Ligand of Interest. In addition, ligands with molecular weight > 250 and outliers as shown on the validation Tables will also be included. For torsion angles, if less then 5% of the Mogul distribution of torsion angles is within 10 degrees of the torsion angle in question, then that torsion angle is considered an outlier. Any bond that is central to one or more torsion angles identified as an outlier by Mogul will be highlighted in the graph. For rings, the root-mean-square deviation (RMSD) between the ring in question and similar rings identified by Mogul is calculated over all ring torsion angles. If the average RMSD is greater than 60 degrees and the minimal RMSD between the ring in question and

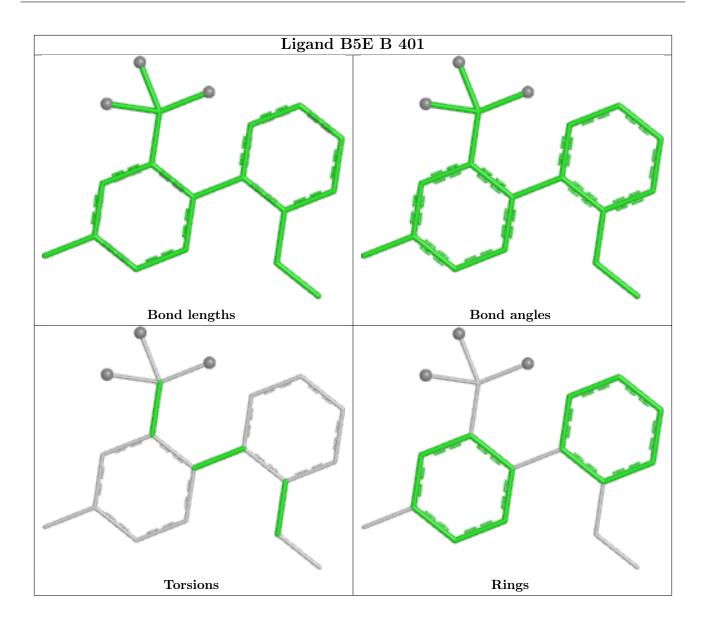


any Mogul-identified rings is also greater than 60 degrees, then that ring is considered an outlier. The outliers are highlighted in purple. The color gray indicates Mogul did not find sufficient equivalents in the CSD to analyse the geometry.

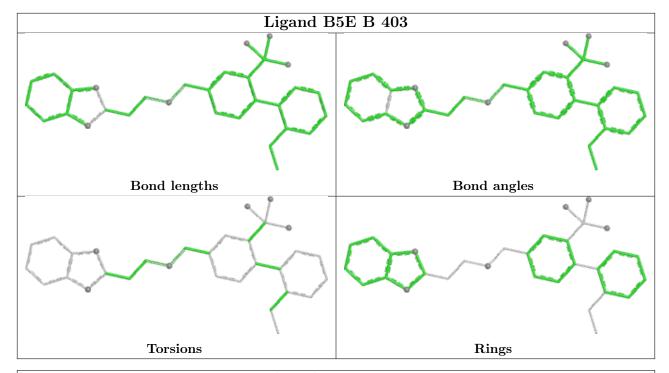


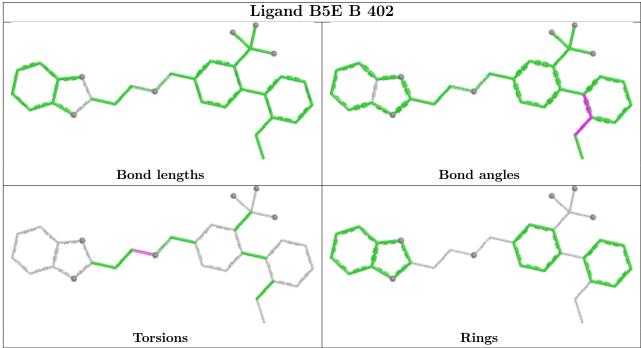




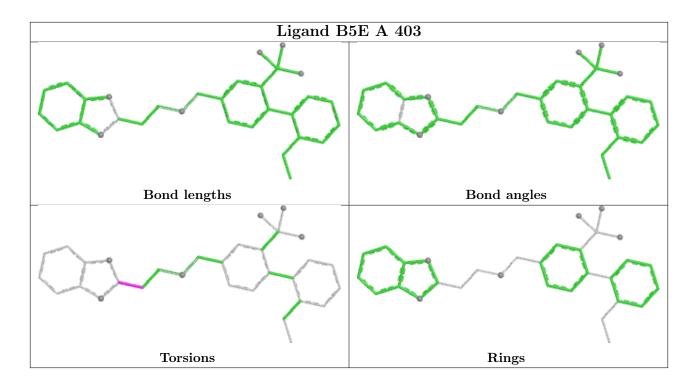












# 5.7 Other polymers (i)

There are no such residues in this entry.

# 5.8 Polymer linkage issues (i)

There are no chain breaks in this entry.



# 6 Fit of model and data (i)

## 6.1 Protein, DNA and RNA chains (i)

In the following table, the column labelled '#RSRZ>2' contains the number (and percentage) of RSRZ outliers, followed by percent RSRZ outliers for the chain as percentile scores relative to all X-ray entries and entries of similar resolution. The OWAB column contains the minimum, median,  $95^{th}$  percentile and maximum values of the occupancy-weighted average B-factor per residue. The column labelled 'Q< 0.9' lists the number of (and percentage) of residues with an average occupancy less than 0.9.

Mol	Chain	Analysed	<RSRZ $>$	$\# \mathrm{RSRZ}{>}2$		$OWAB(A^2)$	Q<0.9
1	A	327/342 (95%)	0.07	11 (3%) 45	55	22, 35, 64, 108	0
1	В	327/342~(95%)	-0.03	7 (2%) 63	72	24, 37, 63, 89	0
All	All	654/684 (95%)	0.02	18 (2%) 53	62	22, 36, 64, 108	0

All (18) RSRZ outliers are listed below:

Mol	Mol Chain		Type	RSRZ	
1	A	28	SER	11.5	
1	A	30	VAL	10.7	
1	A	22	GLU	7.6	
1	A	27	GLU	6.1	
1	В	121	PHE	4.5	
1	A	18	HIS	4.4	
1	В	267	PRO	3.0	
1	В	125	TYR	2.9	
1	A	29	HIS	2.9	
1	A	125	TYR	2.5	
1	В	50	TYR	2.5	
1	В	269	PHE	2.5	
1	В	328	VAL	2.5	
1	A	50	TYR	2.4	
1	A	31	VAL	2.3	
1	В	268	ARG	2.3	
1	A	25	ASP	2.2	
1	A	236	HIS	2.1	

## 6.2 Non-standard residues in protein, DNA, RNA chains (i)

There are no non-standard protein/DNA/RNA residues in this entry.



## 6.3 Carbohydrates (i)

There are no monosaccharides in this entry.

## 6.4 Ligands (i)

In the following table, the Atoms column lists the number of modelled atoms in the group and the number defined in the chemical component dictionary. The B-factors column lists the minimum, median,  $95^{th}$  percentile and maximum values of B factors of atoms in the group. The column labelled 'Q< 0.9' lists the number of atoms with occupancy less than 0.9.

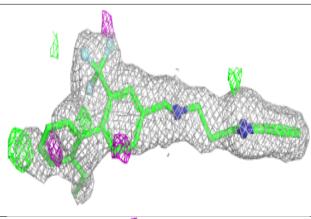
Mol	Type	Chain	Res	Atoms	RSCC	RSR	$\mathbf{B} ext{-}\mathbf{factors}(\mathbf{\mathring{A}}^2)$	Q<0.9
2	B5E	В	402	31/31	0.87	0.20	37,47,53,55	0
2	B5E	A	401	31/31	0.93	0.13	35,40,47,50	0
2	B5E	A	402	31/31	0.94	0.12	30,37,42,43	0
3	ACT	A	404	4/4	0.94	0.13	28,33,34,36	0
2	B5E	A	403	31/31	0.95	0.15	34,37,70,71	0
2	B5E	В	403	31/31	0.95	0.13	26,36,71,72	0
2	B5E	В	401	19/31	0.95	0.12	38,46,50,51	0
3	ACT	В	404	4/4	0.98	0.09	32,32,34,34	0

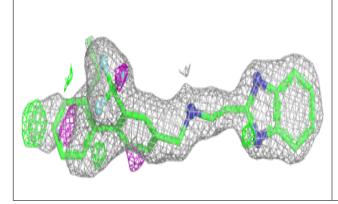
The following is a graphical depiction of the model fit to experimental electron density of all instances of the Ligand of Interest. In addition, ligands with molecular weight > 250 and outliers as shown on the geometry validation Tables will also be included. Each fit is shown from different orientation to approximate a three-dimensional view.

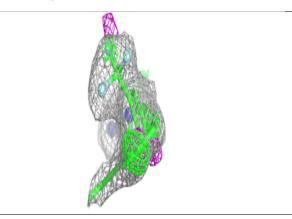


# Electron density around B5E B 402:

 $2 {\rm mF}_o\text{-}{\rm DF}_c$  (at 0.7 rmsd) in gray  ${\rm mF}_o\text{-}{\rm DF}_c$  (at 3 rmsd) in purple (negative) and green (positive)

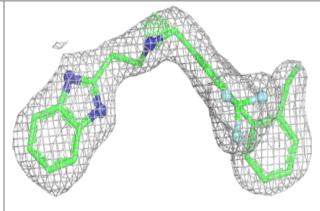


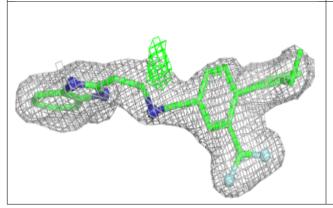


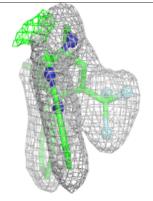


#### Electron density around B5E A 401:

 $2 {\rm mF}_o\text{-}{\rm DF}_c$  (at 0.7 rmsd) in gray  ${\rm mF}_o\text{-}{\rm DF}_c$  (at 3 rmsd) in purple (negative) and green (positive)



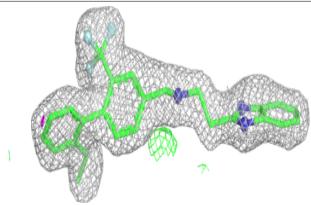


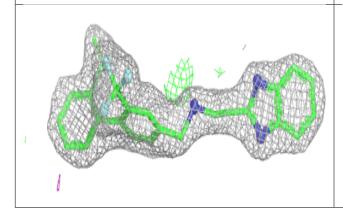


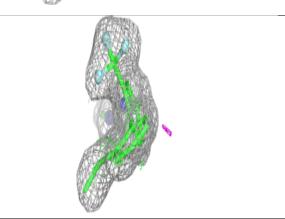


## Electron density around B5E A 402:

 $2 \mathrm{mF}_o\text{-}\mathrm{DF}_c$  (at 0.7 rmsd) in gray  $\mathrm{mF}_o\text{-}\mathrm{DF}_c$  (at 3 rmsd) in purple (negative) and green (positive)

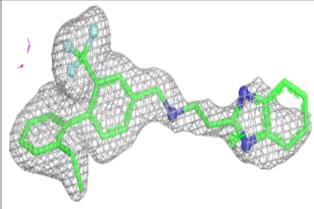


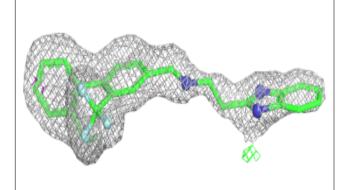


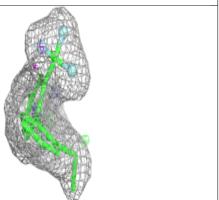


#### Electron density around B5E A 403:

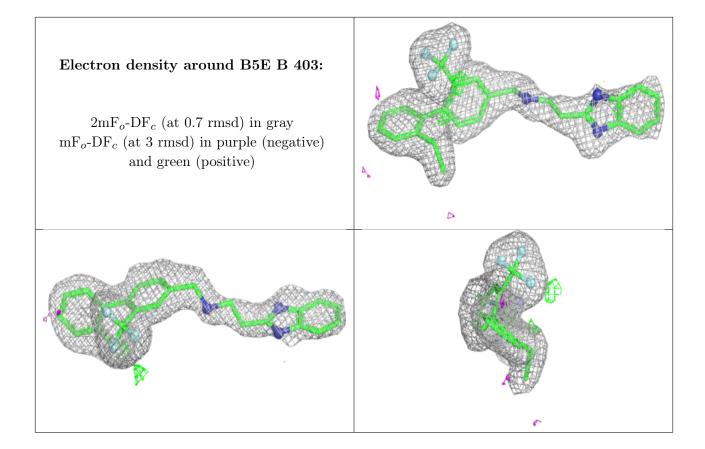
 $2 \mathrm{mF}_o\text{-}\mathrm{DF}_c$  (at 0.7 rmsd) in gray  $\mathrm{mF}_o\text{-}\mathrm{DF}_c$  (at 3 rmsd) in purple (negative) and green (positive)



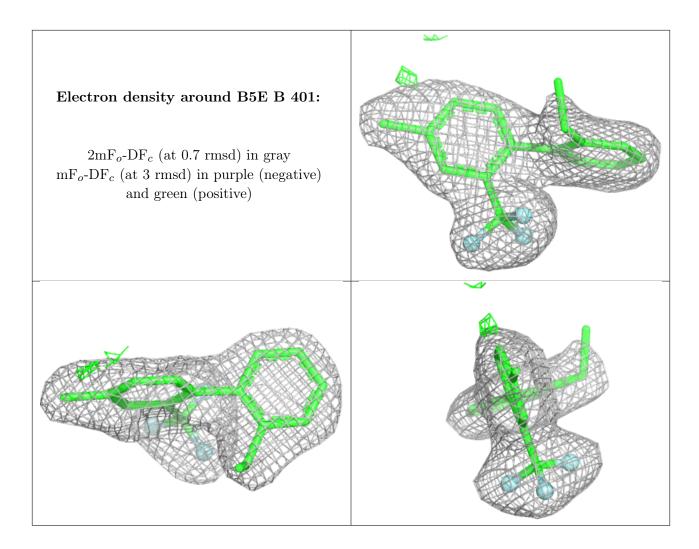












# 6.5 Other polymers (i)

There are no such residues in this entry.

