

wwPDB X-ray Structure Validation Summary Report (i)

Jun 18, 2024 – 07:12 pm BST

PDB ID	:	8Q6X
Title	:	Crystal structure of Cytochrome P450 GymB5 from Streptomyces katrae
Authors	:	Freytag, J.; Mueller, J.M.; Stehle, T.; Zocher, G.
Deposited on		
Resolution	:	1.91 Å(reported)

This is a wwPDB X-ray Structure Validation Summary Report for a publicly released PDB entry.

We welcome your comments at validation@mail.wwpdb.org A user guide is available at https://www.wwpdb.org/validation/2017/XrayValidationReportHelp with specific help available everywhere you see the (i) symbol.

The types of validation reports are described at http://www.wwpdb.org/validation/2017/FAQs#types.

The following versions of software and data (see references (1)) were used in the production of this report:

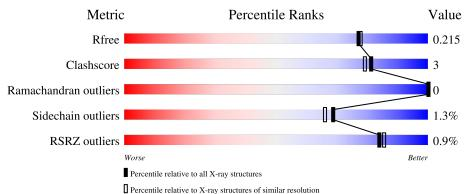
MolProbity	:	4.02b-467
Mogul	:	1.8.4, CSD as541be (2020)
Xtriage (Phenix)	:	1.13
EDS	:	2.37.1
buster-report	:	1.1.7(2018)
Percentile statistics	:	20191225.v01 (using entries in the PDB archive December 25th 2019)
Refmac	:	5.8.0158
CCP4	:	7.0.044 (Gargrove)
Ideal geometry (proteins)	:	Engh & Huber (2001)
Ideal geometry (DNA, RNA)	:	Parkinson et al. (1996)
Validation Pipeline (wwPDB-VP)	:	2.37.1

1 Overall quality at a glance (i)

The following experimental techniques were used to determine the structure: $X\text{-}RAY \, DIFFRACTION$

The reported resolution of this entry is 1.91 Å.

Percentile scores (ranging between 0-100) for global validation metrics of the entry are shown in the following graphic. The table shows the number of entries on which the scores are based.



Metric	$\begin{array}{c} \textbf{Whole archive} \\ (\#\textbf{Entries}) \end{array}$	${f Similar\ resolution}\ (\#{ m Entries,\ resolution\ range}({ m \AA}))$
R_{free}	130704	7937 (1.94-1.90)
Clashscore	141614	8644 (1.94-1.90)
Ramachandran outliers	138981	8530 (1.94-1.90)
Sidechain outliers	138945	8530 (1.94-1.90)
RSRZ outliers	127900	7793 (1.94-1.90)

The table below summarises the geometric issues observed across the polymeric chains and their fit to the electron density. The red, orange, yellow and green segments of the lower bar indicate the fraction of residues that contain outliers for >=3, 2, 1 and 0 types of geometric quality criteria respectively. A grey segment represents the fraction of residues that are not modelled. The numeric value for each fraction is indicated below the corresponding segment, with a dot representing fractions <=5% The upper red bar (where present) indicates the fraction of residues that have poor fit to the electron density. The numeric value is given above the bar.

Mol	Chain	Length	Quality of chain		
1	А	410	89%	6%	5%
1	В	410	% 	6%	5%



2 Entry composition (i)

There are 3 unique types of molecules in this entry. The entry contains 6490 atoms, of which 0 are hydrogens and 0 are deuteriums.

In the tables below, the ZeroOcc column contains the number of atoms modelled with zero occupancy, the AltConf column contains the number of residues with at least one atom in alternate conformation and the Trace column contains the number of residues modelled with at most 2 atoms.

• Molecule 1 is a protein called Cytochrome P450.

Mol	Chain	Residues	Atoms				ZeroOcc	AltConf	Trace	
1	Λ	389	Total	С	Ν	0	\mathbf{S}	0	1	0
		009	2955	1888	508	541	18	0		
1	В	388	Total	С	Ν	0	S	0	0	0
		300	2944	1880	505	541	18			

A394GLY-expression tagUNP A0A0F4JF04A395SER-expression tagUNP A0A0F4JF04A396GLY-expression tagUNP A0A0F4JF04A397LEU-expression tagUNP A0A0F4JF04A398VAL-expression tagUNP A0A0F4JF04A399PRO-expression tagUNP A0A0F4JF04A400ARG-expression tagUNP A0A0F4JF04A401GLY-expression tagUNP A0A0F4JF04A402SER-expression tagUNP A0A0F4JF04A403HIS-expression tagUNP A0A0F4JF04A404HIS-expression tagUNP A0A0F4JF04A405HIS-expression tagUNP A0A0F4JF04A406HIS-expression tagUNP A0A0F4JF04A406HIS-expression tagUNP A0A0F4JF04A407HIS-expression tagUNP A0A0F4JF04A408HIS-expression tagUNP A0A0F4JF04A409HIS-expression tagUNP A0A0F4JF04A409HIS-expression tagUNP A0A0F4JF04A409HIS-expression tagUNP A0A0F4JF04B394GLY-expression tagUNP A0A0F4JF04B396GLY-expre	Chain	Residue	Modelled	Actual	Comment	Reference
A396GLY-expression tagUNP A0A0F4JF04A397LEU-expression tagUNP A0A0F4JF04A398VAL-expression tagUNP A0A0F4JF04A399PRO-expression tagUNP A0A0F4JF04A400ARG-expression tagUNP A0A0F4JF04A401GLY-expression tagUNP A0A0F4JF04A402SER-expression tagUNP A0A0F4JF04A403HIS-expression tagUNP A0A0F4JF04A404HIS-expression tagUNP A0A0F4JF04A405HIS-expression tagUNP A0A0F4JF04A406HIS-expression tagUNP A0A0F4JF04A406HIS-expression tagUNP A0A0F4JF04A407HIS-expression tagUNP A0A0F4JF04A409HIS-expression tagUNP A0A0F4JF04A409HIS-expression tagUNP A0A0F4JF04A410HIS-expression tagUNP A0A0F4JF04B394GLY-expression tagUNP A0A0F4JF04B396GLY-expression tagUNP A0A0F4JF04B397LEU-expression tagUNP A0A0F4JF04B398VAL-expression tagUNP A0A0F4JF04B399PRO-expre	А	394	GLY	-	expression tag	UNP A0A0F4JF04
A397LEU-expression tagUNP A0A0F4JF04A398VAL-expression tagUNP A0A0F4JF04A399PRO-expression tagUNP A0A0F4JF04A400ARG-expression tagUNP A0A0F4JF04A401GLY-expression tagUNP A0A0F4JF04A402SER-expression tagUNP A0A0F4JF04A402SER-expression tagUNP A0A0F4JF04A403HIS-expression tagUNP A0A0F4JF04A404HIS-expression tagUNP A0A0F4JF04A405HIS-expression tagUNP A0A0F4JF04A406HIS-expression tagUNP A0A0F4JF04A407HIS-expression tagUNP A0A0F4JF04A408HIS-expression tagUNP A0A0F4JF04A409HIS-expression tagUNP A0A0F4JF04A410HIS-expression tagUNP A0A0F4JF04B394GLY-expression tagUNP A0A0F4JF04B396GLY-expression tagUNP A0A0F4JF04B397LEU-expression tagUNP A0A0F4JF04B398VAL-expression tagUNP A0A0F4JF04B399PRO-expression tagUNP A0A0F4JF04B399PRO-expres	А	395	SER	-	expression tag	UNP A0A0F4JF04
A398VAL-expression tagUNP A0A0F4JF04A399PRO-expression tagUNP A0A0F4JF04A400ARG-expression tagUNP A0A0F4JF04A401GLY-expression tagUNP A0A0F4JF04A402SER-expression tagUNP A0A0F4JF04A403HIS-expression tagUNP A0A0F4JF04A403HIS-expression tagUNP A0A0F4JF04A404HIS-expression tagUNP A0A0F4JF04A405HIS-expression tagUNP A0A0F4JF04A406HIS-expression tagUNP A0A0F4JF04A407HIS-expression tagUNP A0A0F4JF04A408HIS-expression tagUNP A0A0F4JF04A409HIS-expression tagUNP A0A0F4JF04A409HIS-expression tagUNP A0A0F4JF04B394GLY-expression tagUNP A0A0F4JF04B396GLY-expression tagUNP A0A0F4JF04B397LEU-expression tagUNP A0A0F4JF04B398VAL-expression tagUNP A0A0F4JF04B399PRO-expression tagUNP A0A0F4JF04B309PRO-expression tagUNP A0A0F4JF04B400ARG-expre	А	396	GLY	_	expression tag	UNP A0A0F4JF04
A399PRO-expression tagUNP A0A0F4JF04A400ARG-expression tagUNP A0A0F4JF04A401GLY-expression tagUNP A0A0F4JF04A402SER-expression tagUNP A0A0F4JF04A403HIS-expression tagUNP A0A0F4JF04A403HIS-expression tagUNP A0A0F4JF04A404HIS-expression tagUNP A0A0F4JF04A405HIS-expression tagUNP A0A0F4JF04A406HIS-expression tagUNP A0A0F4JF04A406HIS-expression tagUNP A0A0F4JF04A407HIS-expression tagUNP A0A0F4JF04A408HIS-expression tagUNP A0A0F4JF04A409HIS-expression tagUNP A0A0F4JF04A410HIS-expression tagUNP A0A0F4JF04B394GLY-expression tagUNP A0A0F4JF04B396GLY-expression tagUNP A0A0F4JF04B398VAL-expression tagUNP A0A0F4JF04B399PRO-expression tagUNP A0A0F4JF04B400ARG-expression tagUNP A0A0F4JF04	А	397	LEU	-	expression tag	UNP A0A0F4JF04
A400ARG-expression tagUNP A0A0F4JF04A401GLY-expression tagUNP A0A0F4JF04A402SER-expression tagUNP A0A0F4JF04A403HIS-expression tagUNP A0A0F4JF04A404HIS-expression tagUNP A0A0F4JF04A405HIS-expression tagUNP A0A0F4JF04A406HIS-expression tagUNP A0A0F4JF04A406HIS-expression tagUNP A0A0F4JF04A407HIS-expression tagUNP A0A0F4JF04A408HIS-expression tagUNP A0A0F4JF04A409HIS-expression tagUNP A0A0F4JF04A409HIS-expression tagUNP A0A0F4JF04A410HIS-expression tagUNP A0A0F4JF04B394GLY-expression tagUNP A0A0F4JF04B396GLY-expression tagUNP A0A0F4JF04B397LEU-expression tagUNP A0A0F4JF04B398VAL-expression tagUNP A0A0F4JF04B399PRO-expression tagUNP A0A0F4JF04B400ARG-expression tagUNP A0A0F4JF04	А	398	VAL	-	expression tag	UNP A0A0F4JF04
A401GLY-expression tagUNP A0A0F4JF04A402SER-expression tagUNP A0A0F4JF04A403HIS-expression tagUNP A0A0F4JF04A404HIS-expression tagUNP A0A0F4JF04A405HIS-expression tagUNP A0A0F4JF04A406HIS-expression tagUNP A0A0F4JF04A406HIS-expression tagUNP A0A0F4JF04A407HIS-expression tagUNP A0A0F4JF04A408HIS-expression tagUNP A0A0F4JF04A409HIS-expression tagUNP A0A0F4JF04A409HIS-expression tagUNP A0A0F4JF04B394GLY-expression tagUNP A0A0F4JF04B395SER-expression tagUNP A0A0F4JF04B396GLY-expression tagUNP A0A0F4JF04B397LEU-expression tagUNP A0A0F4JF04B398VAL-expression tagUNP A0A0F4JF04B399PRO-expression tagUNP A0A0F4JF04B400ARG-expression tagUNP A0A0F4JF04	А	399	PRO	-	expression tag	UNP A0A0F4JF04
A402SER-expression tagUNP A0A0F4JF04A403HIS-expression tagUNP A0A0F4JF04A404HIS-expression tagUNP A0A0F4JF04A405HIS-expression tagUNP A0A0F4JF04A406HIS-expression tagUNP A0A0F4JF04A406HIS-expression tagUNP A0A0F4JF04A407HIS-expression tagUNP A0A0F4JF04A408HIS-expression tagUNP A0A0F4JF04A409HIS-expression tagUNP A0A0F4JF04A410HIS-expression tagUNP A0A0F4JF04B394GLY-expression tagUNP A0A0F4JF04B396GLY-expression tagUNP A0A0F4JF04B397LEU-expression tagUNP A0A0F4JF04B398VAL-expression tagUNP A0A0F4JF04B399PRO-expression tagUNP A0A0F4JF04B400ARG-expression tagUNP A0A0F4JF04	А	400	ARG	-	expression tag	UNP A0A0F4JF04
A403HIS-expression tagUNP A0A0F4JF04A404HIS-expression tagUNP A0A0F4JF04A405HIS-expression tagUNP A0A0F4JF04A406HIS-expression tagUNP A0A0F4JF04A407HIS-expression tagUNP A0A0F4JF04A408HIS-expression tagUNP A0A0F4JF04A409HIS-expression tagUNP A0A0F4JF04A409HIS-expression tagUNP A0A0F4JF04A410HIS-expression tagUNP A0A0F4JF04B394GLY-expression tagUNP A0A0F4JF04B396GLY-expression tagUNP A0A0F4JF04B397LEU-expression tagUNP A0A0F4JF04B399PRO-expression tagUNP A0A0F4JF04B309PRO-expression tagUNP A0A0F4JF04B400ARG-expression tagUNP A0A0F4JF04	А	401	GLY	-	expression tag	UNP A0A0F4JF04
A404HIS-expression tagUNP A0A0F4JF04A405HIS-expression tagUNP A0A0F4JF04A406HIS-expression tagUNP A0A0F4JF04A407HIS-expression tagUNP A0A0F4JF04A408HIS-expression tagUNP A0A0F4JF04A409HIS-expression tagUNP A0A0F4JF04A409HIS-expression tagUNP A0A0F4JF04B394GLY-expression tagUNP A0A0F4JF04B395SER-expression tagUNP A0A0F4JF04B396GLY-expression tagUNP A0A0F4JF04B397LEU-expression tagUNP A0A0F4JF04B398VAL-expression tagUNP A0A0F4JF04B399PRO-expression tagUNP A0A0F4JF04B400ARG-expression tagUNP A0A0F4JF04	А	402	SER	-	expression tag	UNP A0A0F4JF04
A405HIS-expression tagUNP A0A0F4JF04A406HIS-expression tagUNP A0A0F4JF04A407HIS-expression tagUNP A0A0F4JF04A408HIS-expression tagUNP A0A0F4JF04A409HIS-expression tagUNP A0A0F4JF04A410HIS-expression tagUNP A0A0F4JF04B394GLY-expression tagUNP A0A0F4JF04B395SER-expression tagUNP A0A0F4JF04B396GLY-expression tagUNP A0A0F4JF04B397LEU-expression tagUNP A0A0F4JF04B398VAL-expression tagUNP A0A0F4JF04B399PRO-expression tagUNP A0A0F4JF04B400ARG-expression tagUNP A0A0F4JF04	А	403	HIS	-	expression tag	UNP A0A0F4JF04
A406HIS-expression tagUNP A0A0F4JF04A407HIS-expression tagUNP A0A0F4JF04A408HIS-expression tagUNP A0A0F4JF04A409HIS-expression tagUNP A0A0F4JF04A410HIS-expression tagUNP A0A0F4JF04B394GLY-expression tagUNP A0A0F4JF04B395SER-expression tagUNP A0A0F4JF04B396GLY-expression tagUNP A0A0F4JF04B397LEU-expression tagUNP A0A0F4JF04B398VAL-expression tagUNP A0A0F4JF04B399PRO-expression tagUNP A0A0F4JF04B400ARG-expression tagUNP A0A0F4JF04	А	404	HIS	-	expression tag	UNP A0A0F4JF04
A407HIS-expression tagUNP A0A0F4JF04A408HIS-expression tagUNP A0A0F4JF04A409HIS-expression tagUNP A0A0F4JF04A410HIS-expression tagUNP A0A0F4JF04B394GLY-expression tagUNP A0A0F4JF04B395SER-expression tagUNP A0A0F4JF04B396GLY-expression tagUNP A0A0F4JF04B397LEU-expression tagUNP A0A0F4JF04B398VAL-expression tagUNP A0A0F4JF04B399PRO-expression tagUNP A0A0F4JF04B400ARG-expression tagUNP A0A0F4JF04	А	405	HIS	-	expression tag	UNP A0A0F4JF04
A408HIS-expression tagUNP A0A0F4JF04A409HIS-expression tagUNP A0A0F4JF04A410HIS-expression tagUNP A0A0F4JF04B394GLY-expression tagUNP A0A0F4JF04B395SER-expression tagUNP A0A0F4JF04B396GLY-expression tagUNP A0A0F4JF04B397LEU-expression tagUNP A0A0F4JF04B398VAL-expression tagUNP A0A0F4JF04B399PRO-expression tagUNP A0A0F4JF04B400ARG-expression tagUNP A0A0F4JF04	А	406	HIS	-	expression tag	UNP A0A0F4JF04
A409HIS-expression tagUNP A0A0F4JF04A410HIS-expression tagUNP A0A0F4JF04B394GLY-expression tagUNP A0A0F4JF04B395SER-expression tagUNP A0A0F4JF04B396GLY-expression tagUNP A0A0F4JF04B397LEU-expression tagUNP A0A0F4JF04B398VAL-expression tagUNP A0A0F4JF04B399PRO-expression tagUNP A0A0F4JF04B400ARG-expression tagUNP A0A0F4JF04	А	407	HIS	-	expression tag	UNP A0A0F4JF04
A410HIS-expression tagUNP A0A0F4JF04B394GLY-expression tagUNP A0A0F4JF04B395SER-expression tagUNP A0A0F4JF04B396GLY-expression tagUNP A0A0F4JF04B397LEU-expression tagUNP A0A0F4JF04B398VAL-expression tagUNP A0A0F4JF04B399PRO-expression tagUNP A0A0F4JF04B400ARG-expression tagUNP A0A0F4JF04	А	408	HIS	-	expression tag	UNP A0A0F4JF04
B394GLY-expression tagUNP A0A0F4JF04B395SER-expression tagUNP A0A0F4JF04B396GLY-expression tagUNP A0A0F4JF04B397LEU-expression tagUNP A0A0F4JF04B398VAL-expression tagUNP A0A0F4JF04B399PRO-expression tagUNP A0A0F4JF04B400ARG-expression tagUNP A0A0F4JF04	А	409	HIS	-	expression tag	UNP A0A0F4JF04
B395SER-expression tagUNP A0A0F4JF04B396GLY-expression tagUNP A0A0F4JF04B397LEU-expression tagUNP A0A0F4JF04B398VAL-expression tagUNP A0A0F4JF04B399PRO-expression tagUNP A0A0F4JF04B400ARG-expression tagUNP A0A0F4JF04	А	410	HIS	-	expression tag	UNP A0A0F4JF04
B396GLY-expression tagUNP A0A0F4JF04B397LEU-expression tagUNP A0A0F4JF04B398VAL-expression tagUNP A0A0F4JF04B399PRO-expression tagUNP A0A0F4JF04B400ARG-expression tagUNP A0A0F4JF04	В	394	GLY	-	expression tag	UNP A0A0F4JF04
B397LEU-expression tagUNP A0A0F4JF04B398VAL-expression tagUNP A0A0F4JF04B399PRO-expression tagUNP A0A0F4JF04B400ARG-expression tagUNP A0A0F4JF04	В	395	SER	-	expression tag	UNP A0A0F4JF04
B398VAL-expression tagUNP A0A0F4JF04B399PRO-expression tagUNP A0A0F4JF04B400ARG-expression tagUNP A0A0F4JF04	В	396	GLY	-	expression tag	UNP A0A0F4JF04
B399PRO-expression tagUNP A0A0F4JF04B400ARG-expression tagUNP A0A0F4JF04	В	397	LEU	-	expression tag	UNP A0A0F4JF04
B 400 ARG - expression tag UNP A0A0F4JF04	В	398	VAL	-	expression tag	UNP A0A0F4JF04
1 0	В	399	PRO	-	expression tag	UNP A0A0F4JF04
B 401 GLY - expression tag UNP A0A0F4JF04	В	400	ARG	-	expression tag	UNP A0A0F4JF04
	В	401	GLY	-	expression tag	UNP A0A0F4JF04

There are 34 discrepancies between the modelled and reference sequences:

Continued on next page...

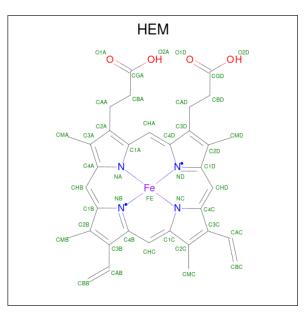


8Q6X

Chain	Residue	Modelled	Actual	Comment	Reference
В	402	SER	-	expression tag	UNP A0A0F4JF04
В	403	HIS	-	expression tag	UNP A0A0F4JF04
В	404	HIS	-	expression tag	UNP A0A0F4JF04
В	405	HIS	-	expression tag	UNP A0A0F4JF04
В	406	HIS	-	expression tag	UNP A0A0F4JF04
В	407	HIS	-	expression tag	UNP A0A0F4JF04
В	408	HIS	-	expression tag	UNP A0A0F4JF04
В	409	HIS	-	expression tag	UNP A0A0F4JF04
В	410	HIS	-	expression tag	UNP A0A0F4JF04

Continued from previous page...

• Molecule 2 is PROTOPORPHYRIN IX CONTAINING FE (three-letter code: HEM) (formula: $C_{34}H_{32}FeN_4O_4$).



Mol	Chain	Residues	Atoms				ZeroOcc	AltConf	
9	2 A	1	Total	С	Fe	Ν	Ο	0	0
		1	43	34	1	4	4	0	0
0	р	1	Total	С	Fe	Ν	Ο	0	0
2 В	1	43	34	1	4	4	0	U	

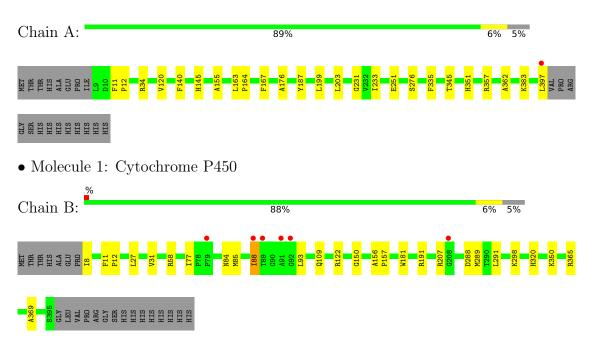
• Molecule 3 is water.

Mol	Chain	Residues	Atoms	ZeroOcc	AltConf
3	А	257	Total O 257 257	0	0
3	В	248	Total O 248 248	0	0



3 Residue-property plots (i)

These plots are drawn for all protein, RNA, DNA and oligosaccharide chains in the entry. The first graphic for a chain summarises the proportions of the various outlier classes displayed in the second graphic. The second graphic shows the sequence view annotated by issues in geometry and electron density. Residues are color-coded according to the number of geometric quality criteria for which they contain at least one outlier: green = 0, yellow = 1, orange = 2 and red = 3 or more. A red dot above a residue indicates a poor fit to the electron density (RSRZ > 2). Stretches of 2 or more consecutive residues without any outlier are shown as a green connector. Residues present in the sample, but not in the model, are shown in grey.



• Molecule 1: Cytochrome P450



4 Data and refinement statistics (i)

Property	Value	Source
Space group	P 1 21 1	Depositor
Cell constants	63.17Å 95.54Å 81.46Å	Depositor
a, b, c, α , β , γ	90.00° 109.22° 90.00°	Depositor
Resolution (Å)	49.02 - 1.91	Depositor
Resolution (A)	49.02 - 1.91	EDS
% Data completeness	99.8 (49.02-1.91)	Depositor
(in resolution range)	99.9 (49.02-1.91)	EDS
R _{merge}	(Not available)	Depositor
R _{sym}	(Not available)	Depositor
$< I/\sigma(I) > 1$	$1.27 (at 1.91 \text{\AA})$	Xtriage
Refinement program	REFMAC 5.8.0258	Depositor
D D	0.170 , 0.208	Depositor
R, R_{free}	0.179 , 0.215	DCC
R_{free} test set	2130 reflections (3.00%)	wwPDB-VP
Wilson B-factor $(Å^2)$	31.4	Xtriage
Anisotropy	0.509	Xtriage
Bulk solvent $k_{sol}(e/Å^3), B_{sol}(Å^2)$	0.33 , 34.7	EDS
L-test for twinning ²	$ \langle L \rangle = 0.51, \langle L^2 \rangle = 0.34$	Xtriage
Estimated twinning fraction	No twinning to report.	Xtriage
F_o, F_c correlation	0.97	EDS
Total number of atoms	6490	wwPDB-VP
Average B, all atoms $(Å^2)$	35.0	wwPDB-VP

Xtriage's analysis on translational NCS is as follows: The largest off-origin peak in the Patterson function is 6.16% of the height of the origin peak. No significant pseudotranslation is detected.

²Theoretical values of $\langle |L| \rangle$, $\langle L^2 \rangle$ for acentric reflections are 0.5, 0.333 respectively for untwinned datasets, and 0.375, 0.2 for perfectly twinned datasets.



¹Intensities estimated from amplitudes.

5 Model quality (i)

5.1 Standard geometry (i)

Bond lengths and bond angles in the following residue types are not validated in this section: HEM

The Z score for a bond length (or angle) is the number of standard deviations the observed value is removed from the expected value. A bond length (or angle) with |Z| > 5 is considered an outlier worth inspection. RMSZ is the root-mean-square of all Z scores of the bond lengths (or angles).

Mol	Chain	Bond	lengths	Bond angles		
	Unam	RMSZ	# Z > 5	RMSZ	# Z > 5	
1	А	0.69	0/3028	0.81	0/4127	
1	В	0.70	0/3017	0.81	0/4114	
All	All	0.70	0/6045	0.81	0/8241	

There are no bond length outliers.

There are no bond angle outliers.

There are no chirality outliers.

There are no planarity outliers.

5.2 Too-close contacts (i)

In the following table, the Non-H and H(model) columns list the number of non-hydrogen atoms and hydrogen atoms in the chain respectively. The H(added) column lists the number of hydrogen atoms added and optimized by MolProbity. The Clashes column lists the number of clashes within the asymmetric unit, whereas Symm-Clashes lists symmetry-related clashes.

Mol	Chain	Non-H	H(model)	H(added)	Clashes	Symm-Clashes
1	А	2955	0	2914	13	0
1	В	2944	0	2891	16	0
2	А	43	0	30	2	0
2	В	43	0	30	1	0
3	А	257	0	0	1	0
3	В	248	0	0	4	0
All	All	6490	0	5865	31	0

The all-atom clashscore is defined as the number of clashes found per 1000 atoms (including hydrogen atoms). The all-atom clashscore for this structure is 3.

The worst 5 of 31 close contacts within the same asymmetric unit are listed below, sorted by their



Atom-1	Atom-2	Interatomic distance (Å)	Clash overlap (Å)
1:B:77:ILE:HD12	1:B:181:TRP:CZ3	2.36	0.60
2:A:501:HEM:HBC2	2:A:501:HEM:HMC1	1.85	0.58
1:B:109:GLN:HE22	1:B:350:LYS:HE3	1.71	0.55
1:B:207:ARG:NH1	3:B:605:HOH:O	2.44	0.50
1:B:288:ASP:O	1:B:289:MET:HG3	2.13	0.48

clash magnitude.

There are no symmetry-related clashes.

5.3 Torsion angles (i)

5.3.1 Protein backbone (i)

In the following table, the Percentiles column shows the percent Ramachandran outliers of the chain as a percentile score with respect to all X-ray entries followed by that with respect to entries of similar resolution.

The Analysed column shows the number of residues for which the backbone conformation was analysed, and the total number of residues.

Mol	Chain	Analysed	Favoured	Allowed	Outliers	Perce	ntiles
1	А	388/410~(95%)	383~(99%)	5 (1%)	0	100	100
1	В	386/410~(94%)	382 (99%)	4 (1%)	0	100	100
All	All	774/820~(94%)	765~(99%)	9(1%)	0	100	100

There are no Ramachandran outliers to report.

5.3.2 Protein sidechains (i)

In the following table, the Percentiles column shows the percent sidechain outliers of the chain as a percentile score with respect to all X-ray entries followed by that with respect to entries of similar resolution.

The Analysed column shows the number of residues for which the sidechain conformation was analysed, and the total number of residues.

Mol	Chain	Analysed	Analysed Rotameric		Percentiles		
1	А	306/336~(91%)	302~(99%)	4 (1%)	69 66		
1	В	305/336~(91%)	300~(98%)	5(2%)	62 58		

Continued on next page...



Continued from previous page...

Mol	Chain	Analysed	Analysed Rotameric O		Percentiles
All	All	611/672~(91%)	602~(98%)	9~(2%)	69 61

5 of 9 residues with a non-rotameric side chain are listed below:

Mol	Chain	Res	Type
1	В	298	LYS
1	В	365	ARG
1	А	397	LEU
1	В	8	ILE
1	В	84	ASN

Sometimes sidechains can be flipped to improve hydrogen bonding and reduce clashes. 5 of 6 such sidechains are listed below:

Mol	Chain	Res	Type
1	А	351	HIS
1	В	63	ASN
1	В	320	HIS
1	А	169	ASN
1	А	109	GLN

5.3.3 RNA (i)

There are no RNA molecules in this entry.

5.4 Non-standard residues in protein, DNA, RNA chains (i)

There are no non-standard protein/DNA/RNA residues in this entry.

5.5 Carbohydrates (i)

There are no monosaccharides in this entry.

5.6 Ligand geometry (i)

2 ligands are modelled in this entry.

In the following table, the Counts columns list the number of bonds (or angles) for which Mogul statistics could be retrieved, the number of bonds (or angles) that are observed in the model and the number of bonds (or angles) that are defined in the Chemical Component Dictionary. The



Link column lists molecule types, if any, to which the group is linked. The Z score for a bond length (or angle) is the number of standard deviations the observed value is removed from the expected value. A bond length (or angle) with |Z| > 2 is considered an outlier worth inspection. RMSZ is the root-mean-square of all Z scores of the bond lengths (or angles).

Mol	Type	Chain	Dec	Res Link	Bo	ond leng	ths	B	ond ang	gles
IVIOI	туре	Unam	nes		Counts	RMSZ	# Z >2	Counts	RMSZ	# Z >2
2	HEM	А	501	1	41,50,50	1.54	8 (19%)	45,82,82	1.97	12 (26%)
2	HEM	В	501	1	41,50,50	1.25	5 (12%)	45,82,82	1.81	8 (17%)

In the following table, the Chirals column lists the number of chiral outliers, the number of chiral centers analysed, the number of these observed in the model and the number defined in the Chemical Component Dictionary. Similar counts are reported in the Torsion and Rings columns. '-' means no outliers of that kind were identified.

Mol	Type	Chain	Res	Link	Chirals	Torsions	Rings
2	HEM	А	501	1	-	4/12/54/54	-
2	HEM	В	501	1	-	4/12/54/54	-

The worst 5 of 13 bond length outliers are listed below:

Mol	Chain	Res	Type	Atoms	Z	Observed(Å)	$\mathrm{Ideal}(\mathrm{\AA})$
2	А	501	HEM	C1B-NB	-4.07	1.33	1.40
2	А	501	HEM	CHB-C1B	3.11	1.42	1.35
2	А	501	HEM	C1D-ND	-3.09	1.32	1.38
2	А	501	HEM	C4B-NB	-2.89	1.32	1.38
2	А	501	HEM	C4D-ND	-2.82	1.35	1.40

The worst 5 of 20 bond angle outliers are listed below:

Mol	Chain	Res	Type	Atoms	Z	$Observed(^{o})$	$Ideal(^{o})$
2	В	501	HEM	CHC-C4B-NB	5.28	130.17	124.43
2	А	501	HEM	C1B-NB-C4B	4.87	110.10	105.07
2	А	501	HEM	C4D-ND-C1D	4.27	109.48	105.07
2	А	501	HEM	CHC-C4B-NB	4.27	129.07	124.43
2	В	501	HEM	C4D-ND-C1D	4.08	109.28	105.07

There are no chirality outliers.

5 of 8 torsion outliers are listed below:

Mol	Chain	Res	Type	Atoms
2	А	501	HEM	CAD-CBD-CGD-O2D
2	А	501	HEM	CAA-CBA-CGA-O2A

Continued on next page...



Continueu from previous page							
Mol	Chain	Res	Type	Atoms			
2	А	501	HEM	CAA-CBA-CGA-O1A			
2	А	501	HEM	CAD-CBD-CGD-O1D			
2	В	501	HEM	CAD-CBD-CGD-O1D			

Continued from previous page...

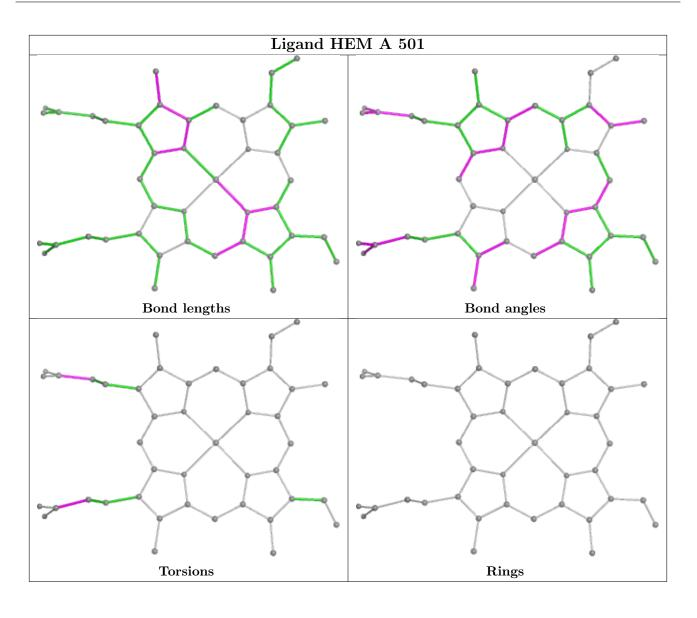
There are no ring outliers.

2 monomers are involved in 3 short contacts:

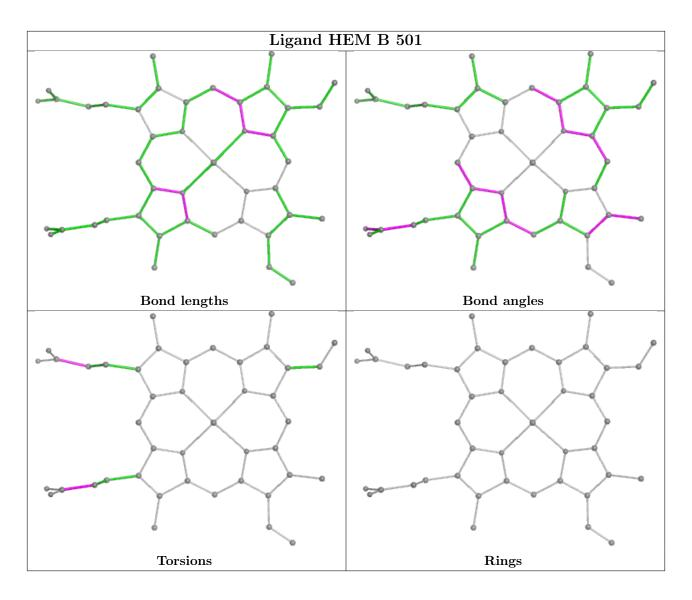
Mol	Chain	Res	Type	Clashes	Symm-Clashes
2	А	501	HEM	2	0
2	В	501	HEM	1	0

The following is a two-dimensional graphical depiction of Mogul quality analysis of bond lengths, bond angles, torsion angles, and ring geometry for all instances of the Ligand of Interest. In addition, ligands with molecular weight > 250 and outliers as shown on the validation Tables will also be included. For torsion angles, if less then 5% of the Mogul distribution of torsion angles is within 10 degrees of the torsion angle in question, then that torsion angle is considered an outlier. Any bond that is central to one or more torsion angles identified as an outlier by Mogul will be highlighted in the graph. For rings, the root-mean-square deviation (RMSD) between the ring in question and similar rings identified by Mogul is calculated over all ring torsion angles. If the average RMSD is greater than 60 degrees and the minimal RMSD between the ring in question and any Mogul-identified rings is also greater than 60 degrees, then that ring is considered an outlier. The outliers are highlighted in purple. The color gray indicates Mogul did not find sufficient equivalents in the CSD to analyse the geometry.









5.7 Other polymers (i)

There are no such residues in this entry.

5.8 Polymer linkage issues (i)

There are no chain breaks in this entry.



6 Fit of model and data (i)

6.1 Protein, DNA and RNA chains (i)

In the following table, the column labelled '#RSRZ> 2' contains the number (and percentage) of RSRZ outliers, followed by percent RSRZ outliers for the chain as percentile scores relative to all X-ray entries and entries of similar resolution. The OWAB column contains the minimum, median, 95^{th} percentile and maximum values of the occupancy-weighted average B-factor per residue. The column labelled 'Q< 0.9' lists the number of (and percentage) of residues with an average occupancy less than 0.9.

Mol	Chain	Analysed	$\langle RSRZ \rangle$	#RSRZ>2	$\mathbf{OWAB}(\mathbf{A}^2)$	Q < 0.9
1	А	389/410~(94%)	-0.32	1 (0%) 94 94	22, 33, 53, 69	0
1	В	388/410~(94%)	-0.27	6 (1%) 73 76	21, 31, 60, 96	0
All	All	777/820 (94%)	-0.29	7 (0%) 84 85	21, 32, 56, 96	0

The worst 5 of 7 RSRZ outliers are listed below:

Mol	Chain	Res	Type	RSRZ
1	В	91	ALA	3.8
1	А	397	LEU	3.0
1	В	79	PRO	2.5
1	В	89	THR	2.3
1	В	92	GLY	2.2

6.2 Non-standard residues in protein, DNA, RNA chains (i)

There are no non-standard protein/DNA/RNA residues in this entry.

6.3 Carbohydrates (i)

There are no monosaccharides in this entry.

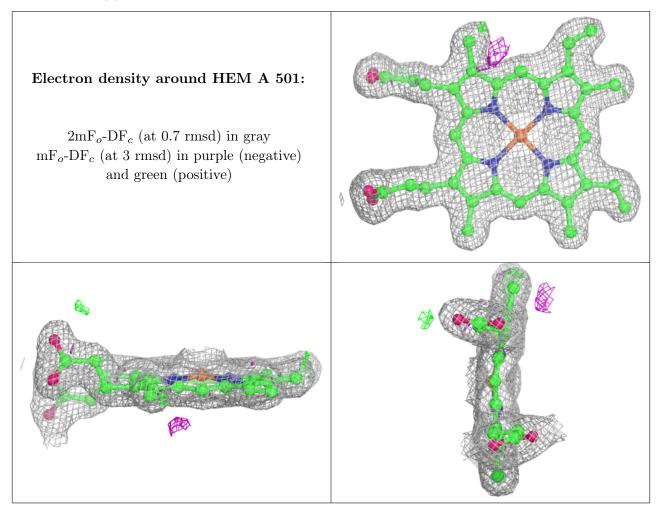
6.4 Ligands (i)

In the following table, the Atoms column lists the number of modelled atoms in the group and the number defined in the chemical component dictionary. The B-factors column lists the minimum, median, 95^{th} percentile and maximum values of B factors of atoms in the group. The column labelled 'Q< 0.9' lists the number of atoms with occupancy less than 0.9.

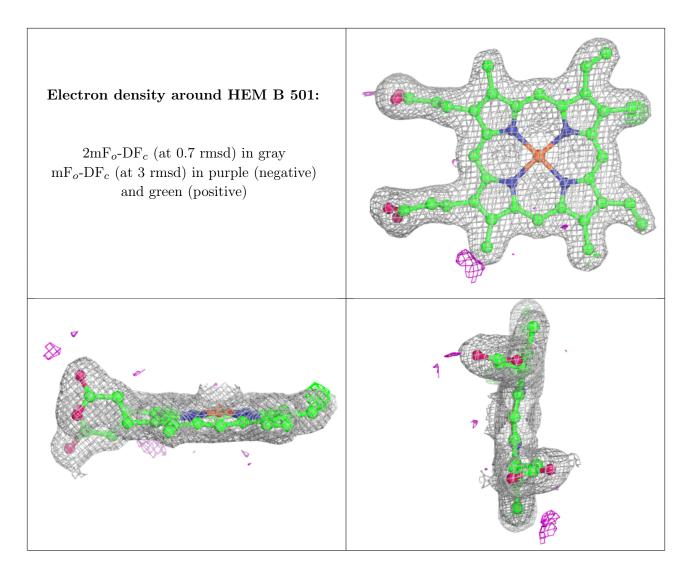


Mol	Type	Chain	Res	Atoms	RSCC	RSR	$B-factors(Å^2)$	Q < 0.9
2	HEM	А	501	43/43	0.98	0.08	21,26,33,39	0
2	HEM	В	501	43/43	0.98	0.08	22,25,33,35	0

The following is a graphical depiction of the model fit to experimental electron density of all instances of the Ligand of Interest. In addition, ligands with molecular weight > 250 and outliers as shown on the geometry validation Tables will also be included. Each fit is shown from different orientation to approximate a three-dimensional view.







6.5 Other polymers (i)

There are no such residues in this entry.

