

wwPDB X-ray Structure Validation Summary Report (i)

Jun 24, 2024 – 08:36 PM EDT

:	5O3R
:	Carbon regulatory PII-like protein SbtB from Synechocystis sp. 6803 in com-
	plex with AMP
:	Selim, K.A.; Forchhammer, K.; Albrecht, R.; Hartmann, M.D.
	2017-05-24
:	1.90 Å(reported)
	: : :

This is a wwPDB X-ray Structure Validation Summary Report for a publicly released PDB entry.

We welcome your comments at validation@mail.wwpdb.org A user guide is available at https://www.wwpdb.org/validation/2017/XrayValidationReportHelp with specific help available everywhere you see the (i) symbol.

The types of validation reports are described at http://www.wwpdb.org/validation/2017/FAQs#types.

The following versions of software and data (see references (1)) were used in the production of this report:

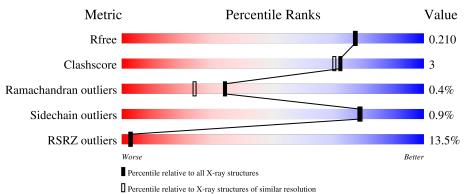
MolProbity Mogul	:	4.02b-467 1.8.5 (274361), CSD as541be (2020)
Xtriage (Phenix)		
EDS	:	2.37.1
buster-report	:	1.1.7 (2018)
Percentile statistics	:	20191225.v01 (using entries in the PDB archive December 25th 2019)
Refmac	:	5.8.0158
CCP4	:	7.0.044 (Gargrove)
Ideal geometry (proteins)	:	Engh & Huber (2001)
Ideal geometry (DNA, RNA)	:	Parkinson et al. (1996)
Validation Pipeline (wwPDB-VP)	:	2.37.1

1 Overall quality at a glance (i)

The following experimental techniques were used to determine the structure: $X\text{-}RAY \, DIFFRACTION$

The reported resolution of this entry is 1.90 Å.

Percentile scores (ranging between 0-100) for global validation metrics of the entry are shown in the following graphic. The table shows the number of entries on which the scores are based.



Metric	$\begin{array}{c} \textbf{Whole archive} \\ \textbf{(\#Entries)} \end{array}$	${f Similar\ resolution}\ (\#{ m Entries,\ resolution\ range}({ m \AA}))$
R_{free}	130704	6207 (1.90-1.90)
Clashscore	141614	6847 (1.90-1.90)
Ramachandran outliers	138981	6760 (1.90-1.90)
Sidechain outliers	138945	6760 (1.90-1.90)
RSRZ outliers	127900	6082 (1.90-1.90)

The table below summarises the geometric issues observed across the polymeric chains and their fit to the electron density. The red, orange, yellow and green segments of the lower bar indicate the fraction of residues that contain outliers for >=3, 2, 1 and 0 types of geometric quality criteria respectively. A grey segment represents the fraction of residues that are not modelled. The numeric value for each fraction is indicated below the corresponding segment, with a dot representing fractions <=5% The upper red bar (where present) indicates the fraction of residues that have poor fit to the electron density. The numeric value is given above the bar.

Mol	Chain	Length	Quality of chain		
1	А	120	16%	6%	20%
1	В	120	80%	•	16%
1	С	120	8%	5%	18%



2 Entry composition (i)

There are 4 unique types of molecules in this entry. The entry contains 2506 atoms, of which 0 are hydrogens and 0 are deuteriums.

In the tables below, the ZeroOcc column contains the number of atoms modelled with zero occupancy, the AltConf column contains the number of residues with at least one atom in alternate conformation and the Trace column contains the number of residues modelled with at most 2 atoms.

Mol	Chain	Residues	Atoms			ZeroOcc	AltConf	Trace		
1	А	96	Total	С	Ν	0	\mathbf{S}	0	4	0
	Π	30	755	484	122	144	5	0		0
1	В	101	Total	С	Ν	Ο	\mathbf{S}	0	2	0
	D	101	783	504	125	149	5	0	2	0
1	С	99	Total	С	Ν	0	S	0	0	0
	U	59	755	485	121	144	5		0	U

• Molecule 1 is a protein called Membrane-associated protein slr1513.

A111SER-expression tagUNP P73954A112ALA-expression tagUNP P73954A113TRP-expression tagUNP P73954A114SER-expression tagUNP P73954A115HIS-expression tagUNP P73954A116PRO-expression tagUNP P73954A116PRO-expression tagUNP P73954A117GLN-expression tagUNP P73954A118PHE-expression tagUNP P73954A119GLU-expression tagUNP P73954A120LYS-expression tagUNP P73954B111SER-expression tagUNP P73954B112ALA-expression tagUNP P73954B113TRP-expression tagUNP P73954B114SER-expression tagUNP P73954B115HIS-expression tagUNP P73954B116PRO-expression tagUNP P73954B116PRO-expression tagUNP P73954B116PRO-expression tagUNP P73954B116PRO-expression tagUNP P73954B116PRO-expression tagUNP P73954B119GLU	Chain	Residue	Modelled	Actual	Comment	Reference
A113TRP-expression tagUNP P73954A114SER-expression tagUNP P73954A115HIS-expression tagUNP P73954A116PRO-expression tagUNP P73954A117GLN-expression tagUNP P73954A118PHE-expression tagUNP P73954A119GLU-expression tagUNP P73954A119GLU-expression tagUNP P73954A120LYS-expression tagUNP P73954B111SER-expression tagUNP P73954B113TRP-expression tagUNP P73954B114SER-expression tagUNP P73954B115HIS-expression tagUNP P73954B116PRO-expression tagUNP P73954B117GLN-expression tagUNP P73954B116PRO-expression tagUNP P73954B119GLU-expression tagUNP P73954B119GLU-expression tagUNP P73954B119GLU-expression tagUNP P73954B120LYS-expression tagUNP P73954C111SER-expression tagUNP P73954C112ALA	А	111	SER	-	expression tag	UNP P73954
A114SER-expression tagUNP P73954A115HIS-expression tagUNP P73954A116PRO-expression tagUNP P73954A117GLN-expression tagUNP P73954A118PHE-expression tagUNP P73954A119GLU-expression tagUNP P73954A119GLU-expression tagUNP P73954A120LYS-expression tagUNP P73954B111SER-expression tagUNP P73954B112ALA-expression tagUNP P73954B113TRP-expression tagUNP P73954B114SER-expression tagUNP P73954B115HIS-expression tagUNP P73954B116PRO-expression tagUNP P73954B117GLN-expression tagUNP P73954B118PHE-expression tagUNP P73954B119GLU-expression tagUNP P73954B112ALA-expression tagUNP P73954B116PRO-expression tagUNP P73954B117GLN-expression tagUNP P73954B118PHE-expression tagUNP P73954B119GLU	А	112	ALA	-	expression tag	UNP P73954
A115HIS-expression tagUNP P73954A116PRO-expression tagUNP P73954A117GLN-expression tagUNP P73954A118PHE-expression tagUNP P73954A119GLU-expression tagUNP P73954A119GLU-expression tagUNP P73954A120LYS-expression tagUNP P73954B111SER-expression tagUNP P73954B112ALA-expression tagUNP P73954B113TRP-expression tagUNP P73954B114SER-expression tagUNP P73954B116PRO-expression tagUNP P73954B117GLN-expression tagUNP P73954B118PHE-expression tagUNP P73954B119GLU-expression tagUNP P73954B112ALA-expression tagUNP P73954B119GLU-expression tagUNP P73954C111SER-expression tagUNP P73954C112ALA-expression tagUNP P73954C113TRP-expression tagUNP P73954	А	113	TRP	-	expression tag	UNP P73954
A116PRO-expression tagUNP P73954A117GLN-expression tagUNP P73954A118PHE-expression tagUNP P73954A119GLU-expression tagUNP P73954A120LYS-expression tagUNP P73954B111SER-expression tagUNP P73954B112ALA-expression tagUNP P73954B113TRP-expression tagUNP P73954B114SER-expression tagUNP P73954B115HIS-expression tagUNP P73954B116PRO-expression tagUNP P73954B117GLN-expression tagUNP P73954B118PHE-expression tagUNP P73954B119GLU-expression tagUNP P73954B120LYS-expression tagUNP P73954C111SER-expression tagUNP P73954C112ALA-expression tagUNP P73954C113TRP-expression tagUNP P73954	А	114	SER	-	expression tag	UNP P73954
A117GLN-expression tagUNP P73954A118PHE-expression tagUNP P73954A119GLU-expression tagUNP P73954A120LYS-expression tagUNP P73954B111SER-expression tagUNP P73954B112ALA-expression tagUNP P73954B113TRP-expression tagUNP P73954B114SER-expression tagUNP P73954B115HIS-expression tagUNP P73954B116PRO-expression tagUNP P73954B117GLN-expression tagUNP P73954B118PHE-expression tagUNP P73954B119GLU-expression tagUNP P73954B120LYS-expression tagUNP P73954C111SER-expression tagUNP P73954C112ALA-expression tagUNP P73954C113TRP-expression tagUNP P73954	А	115	HIS	-	expression tag	UNP P73954
A118PHE-expression tagUNP P73954A119GLU-expression tagUNP P73954A120LYS-expression tagUNP P73954B111SER-expression tagUNP P73954B112ALA-expression tagUNP P73954B113TRP-expression tagUNP P73954B113TRP-expression tagUNP P73954B114SER-expression tagUNP P73954B115HIS-expression tagUNP P73954B116PRO-expression tagUNP P73954B117GLN-expression tagUNP P73954B119GLU-expression tagUNP P73954B120LYS-expression tagUNP P73954C111SER-expression tagUNP P73954C111SER-expression tagUNP P73954C111SER-expression tagUNP P73954C113TRP-expression tagUNP P73954C113TRP-expression tagUNP P73954	А	116	PRO	-	expression tag	UNP P73954
A119GLU-expression tagUNP P73954A120LYS-expression tagUNP P73954B111SER-expression tagUNP P73954B112ALA-expression tagUNP P73954B113TRP-expression tagUNP P73954B114SER-expression tagUNP P73954B115HIS-expression tagUNP P73954B116PRO-expression tagUNP P73954B117GLN-expression tagUNP P73954B118PHE-expression tagUNP P73954B119GLU-expression tagUNP P73954C111SER-expression tagUNP P73954C112ALA-expression tagUNP P73954C113TRP-expression tagUNP P73954	А	117	GLN	-	expression tag	UNP P73954
A120LYS-expression tagUNP P73954B111SER-expression tagUNP P73954B112ALA-expression tagUNP P73954B113TRP-expression tagUNP P73954B114SER-expression tagUNP P73954B115HIS-expression tagUNP P73954B116PRO-expression tagUNP P73954B116PRO-expression tagUNP P73954B117GLN-expression tagUNP P73954B119GLU-expression tagUNP P73954B119GLU-expression tagUNP P73954C111SER-expression tagUNP P73954C112ALA-expression tagUNP P73954C113TRP-expression tagUNP P73954	А	118	PHE	-	expression tag	UNP P73954
B111SER-expression tagUNP P73954B112ALA-expression tagUNP P73954B113TRP-expression tagUNP P73954B114SER-expression tagUNP P73954B115HIS-expression tagUNP P73954B116PRO-expression tagUNP P73954B117GLN-expression tagUNP P73954B118PHE-expression tagUNP P73954B119GLU-expression tagUNP P73954B120LYS-expression tagUNP P73954C111SER-expression tagUNP P73954C112ALA-expression tagUNP P73954C113TRP-expression tagUNP P73954	А	119	GLU	-	expression tag	UNP P73954
B112ALA-expression tagUNP P73954B113TRP-expression tagUNP P73954B114SER-expression tagUNP P73954B115HIS-expression tagUNP P73954B116PRO-expression tagUNP P73954B117GLN-expression tagUNP P73954B118PHE-expression tagUNP P73954B119GLU-expression tagUNP P73954B120LYS-expression tagUNP P73954C111SER-expression tagUNP P73954C112ALA-expression tagUNP P73954C113TRP-expression tagUNP P73954	A	120	LYS	-	expression tag	UNP P73954
B113TRP-expression tagUNP P73954B114SER-expression tagUNP P73954B115HIS-expression tagUNP P73954B116PRO-expression tagUNP P73954B117GLN-expression tagUNP P73954B118PHE-expression tagUNP P73954B119GLU-expression tagUNP P73954B120LYS-expression tagUNP P73954C111SER-expression tagUNP P73954C112ALA-expression tagUNP P73954C113TRP-expression tagUNP P73954	В	111	SER	-	expression tag	UNP P73954
B114SER-expression tagUNP P73954B115HIS-expression tagUNP P73954B116PRO-expression tagUNP P73954B117GLN-expression tagUNP P73954B118PHE-expression tagUNP P73954B119GLU-expression tagUNP P73954B120LYS-expression tagUNP P73954C111SER-expression tagUNP P73954C112ALA-expression tagUNP P73954C113TRP-expression tagUNP P73954	В	112	ALA	-	expression tag	UNP P73954
B115HIS-expression tagUNP P73954B116PRO-expression tagUNP P73954B117GLN-expression tagUNP P73954B118PHE-expression tagUNP P73954B119GLU-expression tagUNP P73954B120LYS-expression tagUNP P73954C111SER-expression tagUNP P73954C112ALA-expression tagUNP P73954C113TRP-expression tagUNP P73954	В	113	TRP	-	expression tag	UNP P73954
B116PRO-expression tagUNP P73954B117GLN-expression tagUNP P73954B118PHE-expression tagUNP P73954B119GLU-expression tagUNP P73954B120LYS-expression tagUNP P73954C111SER-expression tagUNP P73954C112ALA-expression tagUNP P73954C113TRP-expression tagUNP P73954	В	114	SER	-	expression tag	UNP P73954
B117GLN-expression tagUNP P73954B118PHE-expression tagUNP P73954B119GLU-expression tagUNP P73954B120LYS-expression tagUNP P73954C111SER-expression tagUNP P73954C112ALA-expression tagUNP P73954C113TRP-expression tagUNP P73954	В	115	HIS	-	expression tag	UNP P73954
B118PHE-expression tagUNP P73954B119GLU-expression tagUNP P73954B120LYS-expression tagUNP P73954C111SER-expression tagUNP P73954C112ALA-expression tagUNP P73954C113TRP-expression tagUNP P73954	В	116	PRO	-	expression tag	UNP P73954
B119GLU-expression tagUNP P73954B120LYS-expression tagUNP P73954C111SER-expression tagUNP P73954C112ALA-expression tagUNP P73954C113TRP-expression tagUNP P73954	В	117	GLN	-	expression tag	UNP P73954
B120LYS-expression tagUNP P73954C111SER-expression tagUNP P73954C112ALA-expression tagUNP P73954C113TRP-expression tagUNP P73954	В	118	PHE	-	expression tag	UNP P73954
C111SER-expression tagUNP P73954C112ALA-expression tagUNP P73954C113TRP-expression tagUNP P73954	В	119	GLU	-	expression tag	UNP P73954
C112ALA-expression tagUNP P73954C113TRP-expression tagUNP P73954	В	120	LYS	-	expression tag	UNP P73954
C 113 TRP - expression tag UNP P73954	С	111	SER	-	expression tag	UNP P73954
		112	ALA	-	expression tag	
	С	113	TRP	-	expression tag	UNP P73954

There are 30 discrepancies between the modelled and reference sequences:

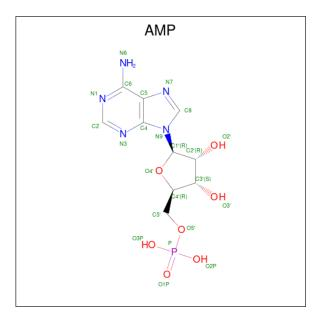
Continued on next page...



Commu	Continuea from previous page							
Chain	Residue	Modelled	Actual	Comment	Reference			
С	114	SER	-	expression tag	UNP P73954			
С	115	HIS	-	expression tag	UNP P73954			
С	116	PRO	-	expression tag	UNP P73954			
С	117	GLN	-	expression tag	UNP P73954			
С	118	PHE	-	expression tag	UNP P73954			
С	119	GLU	-	expression tag	UNP P73954			
С	120	LYS	-	expression tag	UNP P73954			

Continued from previous page...

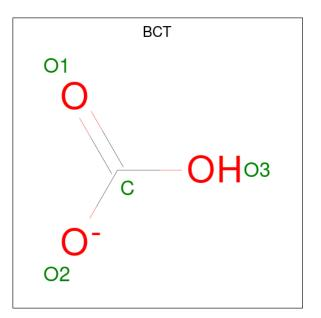
• Molecule 2 is ADENOSINE MONOPHOSPHATE (three-letter code: AMP) (formula: $C_{10}H_{14}N_5O_7P$).



Mol	Chain	Residues	Atoms				ZeroOcc	AltConf		
2	Δ	1	Total	С	Ν	0	Р	0	0	
2	Л	Л	1	23	10	5	7	1	0	0
2	Δ	1	Total	С	Ν	Ο	Р	0	0	
	Л	1	23	10	5	7	1	0	0	
2	С	1	Total	С	Ν	Ō	Р	0	1	
	U	1	46	20	10	14	2	0	L	

• Molecule 3 is BICARBONATE ION (three-letter code: BCT) (formula: CHO_3).





Mol	Chain	Residues	Atoms			ZeroOcc	AltConf
3	С	1	Total 4	С 1	O 3	0	0

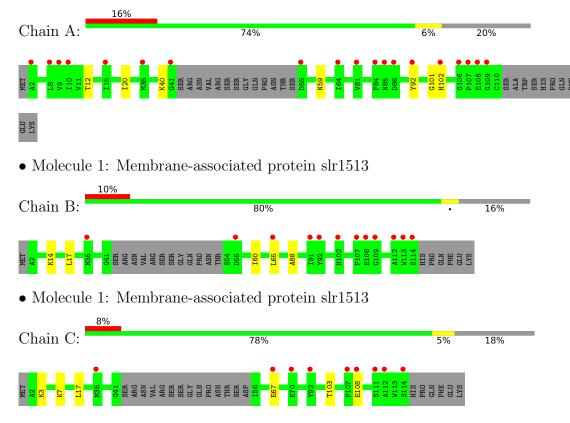
• Molecule 4 is water.

Mol	Chain	Residues	Atoms	ZeroOcc	AltConf
4	А	32	$\begin{array}{cc} \text{Total} & \text{O} \\ 32 & 32 \end{array}$	0	0
4	В	46	Total O 46 46	0	0
4	С	39	Total O 39 39	0	0



3 Residue-property plots (i)

These plots are drawn for all protein, RNA, DNA and oligosaccharide chains in the entry. The first graphic for a chain summarises the proportions of the various outlier classes displayed in the second graphic. The second graphic shows the sequence view annotated by issues in geometry and electron density. Residues are color-coded according to the number of geometric quality criteria for which they contain at least one outlier: green = 0, yellow = 1, orange = 2 and red = 3 or more. A red dot above a residue indicates a poor fit to the electron density (RSRZ > 2). Stretches of 2 or more consecutive residues without any outlier are shown as a green connector. Residues present in the sample, but not in the model, are shown in grey.



 \bullet Molecule 1: Membrane-associated protein slr1513



4 Data and refinement statistics (i)

Property	Value	Source
Space group	P 32	Depositor
Cell constants	64.42Å 64.42 Å 80.74 Å	Denesiten
a, b, c, α , β , γ	90.00° 90.00° 120.00°	Depositor
Resolution (Å)	32.70 - 1.90	Depositor
Resolution (A)	32.71 - 1.90	EDS
% Data completeness	99.8 (32.70-1.90)	Depositor
(in resolution range)	99.9 (32.71-1.90)	EDS
R _{merge}	0.05	Depositor
R _{sym}	(Not available)	Depositor
$< I/\sigma(I) > 1$	1.08 (at 1.89Å)	Xtriage
Refinement program	REFMAC 5.8.0049	Depositor
D D	0.177 , 0.207	Depositor
R, R_{free}	0.185 , 0.210	DCC
R_{free} test set	1479 reflections (5.00%)	wwPDB-VP
Wilson B-factor $(Å^2)$	43.0	Xtriage
Anisotropy	0.045	Xtriage
Bulk solvent $k_{sol}(e/Å^3)$, $B_{sol}(Å^2)$	0.37, 51.7	EDS
L-test for twinning ²	$< L > = 0.49, < L^2 > = 0.32$	Xtriage
	0.016 for -h,-k,l	
Estimated twinning fraction	0.047 for h,-h-k,-l	Xtriage
	0.027 for -k,-h,-l	
F_o, F_c correlation	0.97	EDS
Total number of atoms	2506	wwPDB-VP
Average B, all atoms $(Å^2)$	51.0	wwPDB-VP

Xtriage's analysis on translational NCS is as follows: The largest off-origin peak in the Patterson function is 4.82% of the height of the origin peak. No significant pseudotranslation is detected.

²Theoretical values of $\langle |L| \rangle$, $\langle L^2 \rangle$ for acentric reflections are 0.5, 0.333 respectively for untwinned datasets, and 0.375, 0.2 for perfectly twinned datasets.



¹Intensities estimated from amplitudes.

5 Model quality (i)

5.1 Standard geometry (i)

Bond lengths and bond angles in the following residue types are not validated in this section: BCT, AMP

The Z score for a bond length (or angle) is the number of standard deviations the observed value is removed from the expected value. A bond length (or angle) with |Z| > 5 is considered an outlier worth inspection. RMSZ is the root-mean-square of all Z scores of the bond lengths (or angles).

Mol	Chain	Bond	lengths	Bond angles		
	Unam	RMSZ	# Z > 5	RMSZ	# Z > 5	
1	А	0.61	0/771	0.75	0/1036	
1	В	0.69	0/800	0.82	0/1075	
1	С	0.72	0/766	0.76	0/1031	
All	All	0.68	0/2337	0.78	0/3142	

There are no bond length outliers.

There are no bond angle outliers.

There are no chirality outliers.

There are no planarity outliers.

5.2 Too-close contacts (i)

In the following table, the Non-H and H(model) columns list the number of non-hydrogen atoms and hydrogen atoms in the chain respectively. The H(added) column lists the number of hydrogen atoms added and optimized by MolProbity. The Clashes column lists the number of clashes within the asymmetric unit, whereas Symm-Clashes lists symmetry-related clashes.

Mol	Chain	Non-H	H(model)	H(added)	Clashes	Symm-Clashes
1	А	755	0	766	5	0
1	В	783	0	802	4	0
1	С	755	0	760	4	0
2	А	46	0	24	0	0
2	С	46	0	24	6	0
3	С	4	0	0	0	0
4	А	32	0	0	1	0
4	В	46	0	0	0	0
4	С	39	0	0	2	0
All	All	2506	0	2376	16	0



The all-atom clashscore is defined as the number of clashes found per 1000 atoms (including hydrogen atoms). The all-atom clashscore for this structure is 3.

The worst 5 of 16 close contacts within the same asymmetric unit are listed below, sorted by their clash magnitude.

Atom-1	Atom-2	Interatomic distance (Å)	Clash overlap (Å)
2:C:200[A]:AMP:H5'2	2:C:200[A]:AMP:C8	1.77	1.16
2:C:200[A]:AMP:H5'2	2:C:200[A]:AMP:H8	0.91	1.04
2:C:200[A]:AMP:O2P	4:C:301:HOH:O	2.03	0.76
2:C:200[A]:AMP:C8	2:C:200[A]:AMP:C5'	2.70	0.60
1:B:14:LYS:HA	1:B:60[A]:ILE:HG12	1.86	0.56

There are no symmetry-related clashes.

5.3 Torsion angles (i)

5.3.1 Protein backbone (i)

In the following table, the Percentiles column shows the percent Ramachandran outliers of the chain as a percentile score with respect to all X-ray entries followed by that with respect to entries of similar resolution.

The Analysed column shows the number of residues for which the backbone conformation was analysed, and the total number of residues.

Mol	Chain	Analysed	Favoured	Allowed	Outliers	Percent	iles
1	А	96/120~(80%)	93~(97%)	1 (1%)	2(2%)	7 1	
1	В	99/120~(82%)	97~(98%)	2(2%)	0	100 1	00
1	С	95/120 (79%)	92~(97%)	3(3%)	0	100 1	00
All	All	290/360~(81%)	282 (97%)	6 (2%)	2(1%)	34 1	2

All (2) Ramachandran outliers are listed below:

Mol	Chain	Res	Type
1	А	101[A]	GLY
1	А	101[B]	GLY

5.3.2 Protein sidechains (i)

In the following table, the Percentiles column shows the percent sidechain outliers of the chain as a percentile score with respect to all X-ray entries followed by that with respect to entries of similar



resolution.

The Analysed column shows the number of residues for which the sidechain conformation was analysed, and the total number of residues.

Mol	Chain	Analysed	Rotameric	Outliers	Perce	ntiles
1	А	79/99~(80%)	78~(99%)	1 (1%)	69	68
1	В	83/99~(84%)	83 (100%)	0	100	100
1	С	78/99~(79%)	77~(99%)	1 (1%)	69	68
All	All	240/297~(81%)	238~(99%)	2 (1%)	78	82

All (2) residues with a non-rotameric sidechain are listed below:

Mol	Chain	Res	Type
1	А	40	LYS
1	С	108	GLU

Sometimes sidechains can be flipped to improve hydrogen bonding and reduce clashes. There are no such sidechains identified.

5.3.3 RNA (i)

There are no RNA molecules in this entry.

5.4 Non-standard residues in protein, DNA, RNA chains (i)

There are no non-standard protein/DNA/RNA residues in this entry.

5.5 Carbohydrates (i)

There are no monosaccharides in this entry.

5.6 Ligand geometry (i)

5 ligands are modelled in this entry.

In the following table, the Counts columns list the number of bonds (or angles) for which Mogul statistics could be retrieved, the number of bonds (or angles) that are observed in the model and the number of bonds (or angles) that are defined in the Chemical Component Dictionary. The Link column lists molecule types, if any, to which the group is linked. The Z score for a bond length (or angle) is the number of standard deviations the observed value is removed from the



Mol	Turne	Chain	Res	Res Link		ond leng	sths	В	ond ang	les
INIOI	Type	Chain	nes	LIIIK	Counts	RMSZ	# Z > 2	Counts	RMSZ	# Z > 2
2	AMP	А	201	-	$22,\!25,\!25$	1.26	2 (9%)	$25,\!38,\!38$	1.67	6 (24%)
3	BCT	С	201	-	2,3,3	0.70	0	2,3,3	0.98	0
2	AMP	А	202	-	22,25,25	1.19	3 (13%)	25,38,38	1.58	5 (20%)
2	AMP	С	200[B]	-	22,25,25	1.18	1 (4%)	$25,\!38,\!38$	1.51	6 (24%)
2	AMP	С	200[A]	-	22,25,25	1.11	1 (4%)	25,38,38	1.62	6 (24%)

expected value. A bond length (or angle) with |Z| > 2 is considered an outlier worth inspection. RMSZ is the root-mean-square of all Z scores of the bond lengths (or angles).

In the following table, the Chirals column lists the number of chiral outliers, the number of chiral centers analysed, the number of these observed in the model and the number defined in the Chemical Component Dictionary. Similar counts are reported in the Torsion and Rings columns. '-' means no outliers of that kind were identified.

Mol	Type	Chain	Res	Link	Chirals	Torsions	Rings
2	AMP	С	200[B]	-	-	0/6/26/26	0/3/3/3
2	AMP	С	200[A]	-	-	2/6/26/26	0/3/3/3
2	AMP	А	202	-	-	0/6/26/26	0/3/3/3
2	AMP	А	201	-	-	0/6/26/26	0/3/3/3

The worst 5 of 7 bond length outliers are listed below:

Mol	Chain	Res	Type	Atoms	Ζ	$\operatorname{Observed}(\operatorname{\AA})$	$\mathrm{Ideal}(\mathrm{\AA})$
2	А	201	AMP	O4'-C1'	3.11	1.45	1.41
2	С	200[B]	AMP	C5-C4	3.01	1.48	1.40
2	А	201	AMP	C5-C4	2.93	1.48	1.40
2	С	200[A]	AMP	C5-C4	2.72	1.48	1.40
2	А	202	AMP	C5-C4	2.65	1.47	1.40

The worst 5 of 23 bond angle outliers are listed below:

Mol	Chain	Res	Type	Atoms	Z	$Observed(^{o})$	$Ideal(^{o})$
2	А	202	AMP	N3-C2-N1	-4.34	121.89	128.68
2	А	201	AMP	N3-C2-N1	-4.16	122.18	128.68
2	С	200[A]	AMP	N3-C2-N1	-3.92	122.55	128.68
2	А	201	AMP	C1'-N9-C4	-3.48	120.52	126.64
2	С	200[B]	AMP	N3-C2-N1	-3.31	123.50	128.68

There are no chirality outliers.

All (2) torsion outliers are listed below:



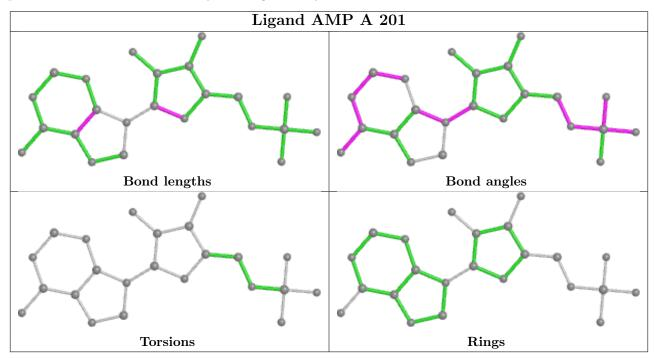
Mol	Chain	Res	Type	Atoms
2	С	200[A]	AMP	C3'-C4'-C5'-O5'
2	С	200[A]	AMP	O4'-C4'-C5'-O5'

There are no ring outliers.

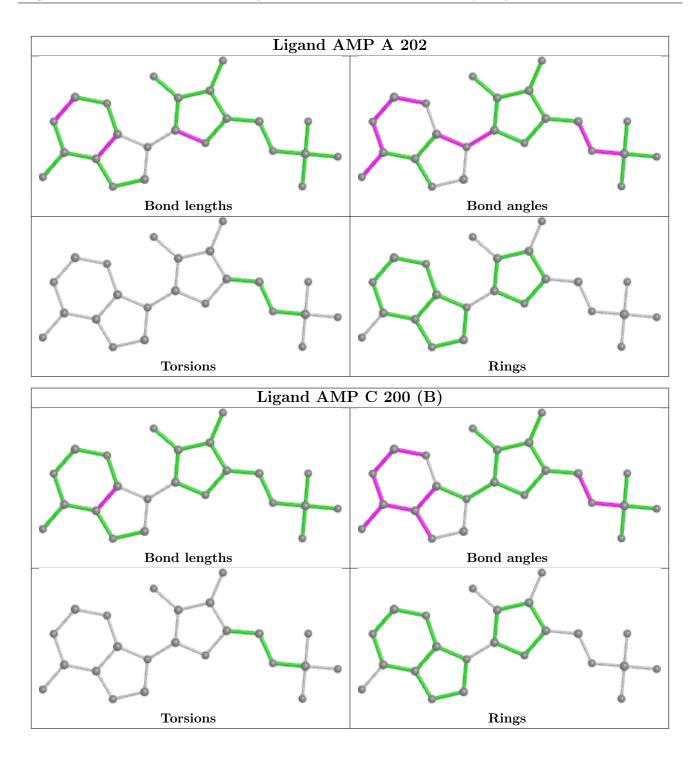
2 monomers are involved in 6 short contacts:

Mol	Chain	Res	Type	Clashes	Symm-Clashes
2	С	200[B]	AMP	1	0
2	С	200[A]	AMP	5	0

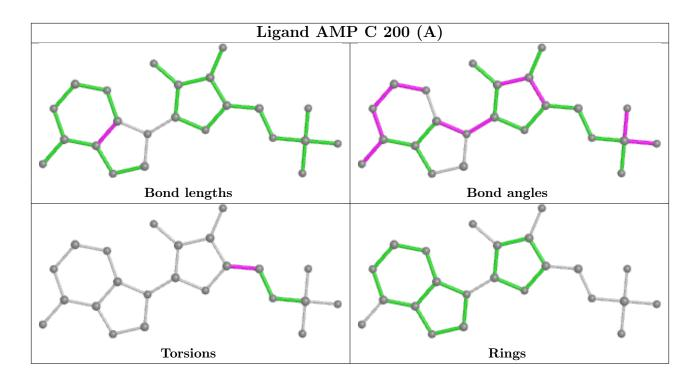
The following is a two-dimensional graphical depiction of Mogul quality analysis of bond lengths, bond angles, torsion angles, and ring geometry for all instances of the Ligand of Interest. In addition, ligands with molecular weight > 250 and outliers as shown on the validation Tables will also be included. For torsion angles, if less then 5% of the Mogul distribution of torsion angles is within 10 degrees of the torsion angle in question, then that torsion angle is considered an outlier. Any bond that is central to one or more torsion angles identified as an outlier by Mogul will be highlighted in the graph. For rings, the root-mean-square deviation (RMSD) between the ring in question and similar rings identified by Mogul is calculated over all ring torsion angles. If the average RMSD is greater than 60 degrees and the minimal RMSD between the ring in question and any Mogul-identified rings is also greater than 60 degrees, then that ring is considered an outlier. The outliers are highlighted in purple. The color gray indicates Mogul did not find sufficient equivalents in the CSD to analyse the geometry.











5.7 Other polymers (i)

There are no such residues in this entry.

5.8 Polymer linkage issues (i)

There are no chain breaks in this entry.



6 Fit of model and data (i)

6.1 Protein, DNA and RNA chains (i)

In the following table, the column labelled '#RSRZ> 2' contains the number (and percentage) of RSRZ outliers, followed by percent RSRZ outliers for the chain as percentile scores relative to all X-ray entries and entries of similar resolution. The OWAB column contains the minimum, median, 95^{th} percentile and maximum values of the occupancy-weighted average B-factor per residue. The column labelled 'Q< 0.9' lists the number of (and percentage) of residues with an average occupancy less than 0.9.

Mol	Chain	Analysed	<RSRZ $>$	#RSRZ>2	$OWAB(Å^2)$	Q<0.9
1	А	96/120~(80%)	0.90	19 (19%) 1 1	35, 50, 73, 88	0
1	В	101/120~(84%)	0.61	12 (11%) 4 5	31, 44, 77, 112	0
1	С	99/120~(82%)	0.52	9 (9%) 9 10	33, 46, 75, 93	0
All	All	296/360~(82%)	0.68	40 (13%) 3 3	31, 47, 76, 112	0

The worst 5 of 40 RSRZ outliers are listed below:

Mol	Chain	Res	Type	RSRZ
1	С	114	SER	6.3
1	А	109	GLY	5.2
1	В	114	SER	4.4
1	В	113	TRP	4.4
1	В	112	ALA	4.3

6.2 Non-standard residues in protein, DNA, RNA chains (i)

There are no non-standard protein/DNA/RNA residues in this entry.

6.3 Carbohydrates (i)

There are no monosaccharides in this entry.

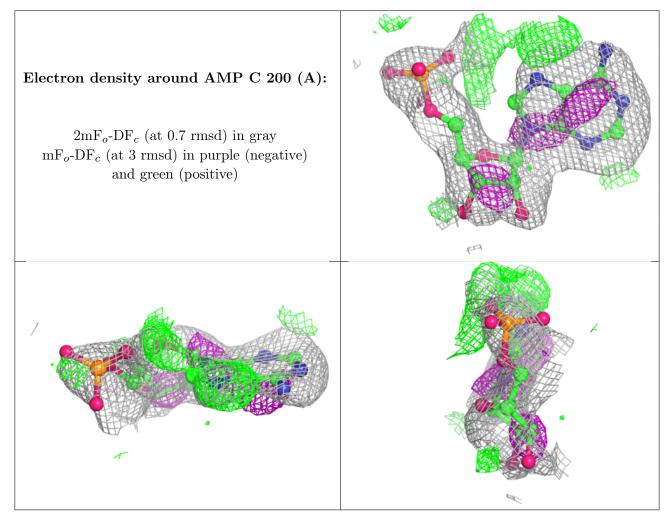
6.4 Ligands (i)

In the following table, the Atoms column lists the number of modelled atoms in the group and the number defined in the chemical component dictionary. The B-factors column lists the minimum, median, 95^{th} percentile and maximum values of B factors of atoms in the group. The column labelled 'Q< 0.9' lists the number of atoms with occupancy less than 0.9.

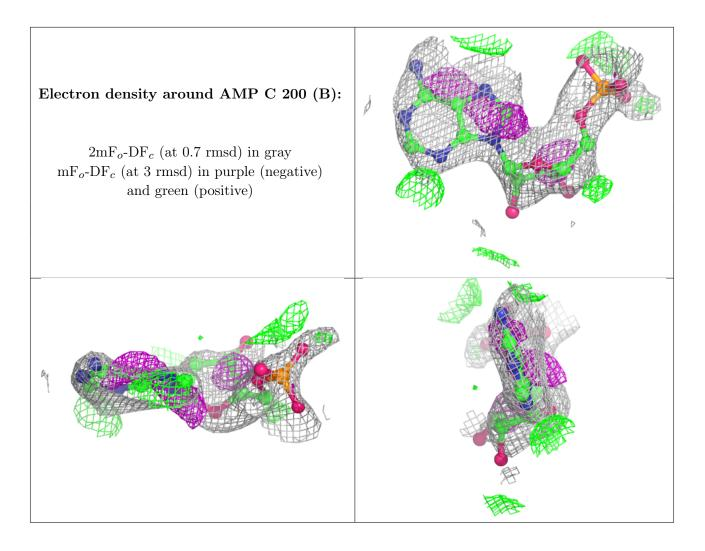


Mol	Type	Chain	Res	Atoms	RSCC	RSR	B-factors(Å ²)	Q < 0.9
2	AMP	С	200[A]	23/23	0.80	0.27	49,59,67,70	23
2	AMP	С	200[B]	23/23	0.80	0.27	38,46,68,74	23
2	AMP	А	202	23/23	0.84	0.17	48,57,79,88	0
2	AMP	А	201	23/23	0.88	0.13	45,49,66,68	0
3	BCT	С	201	4/4	0.97	0.11	63,69,70,75	0

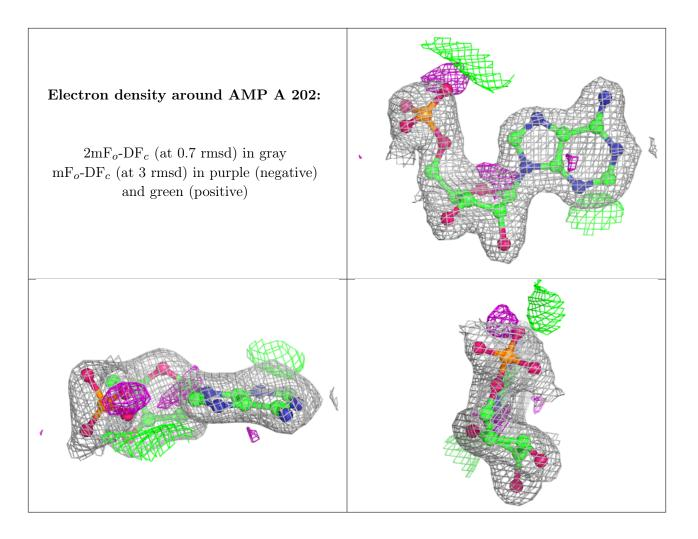
The following is a graphical depiction of the model fit to experimental electron density of all instances of the Ligand of Interest. In addition, ligands with molecular weight > 250 and outliers as shown on the geometry validation Tables will also be included. Each fit is shown from different orientation to approximate a three-dimensional view.
















6.5 Other polymers (i)

There are no such residues in this entry.

